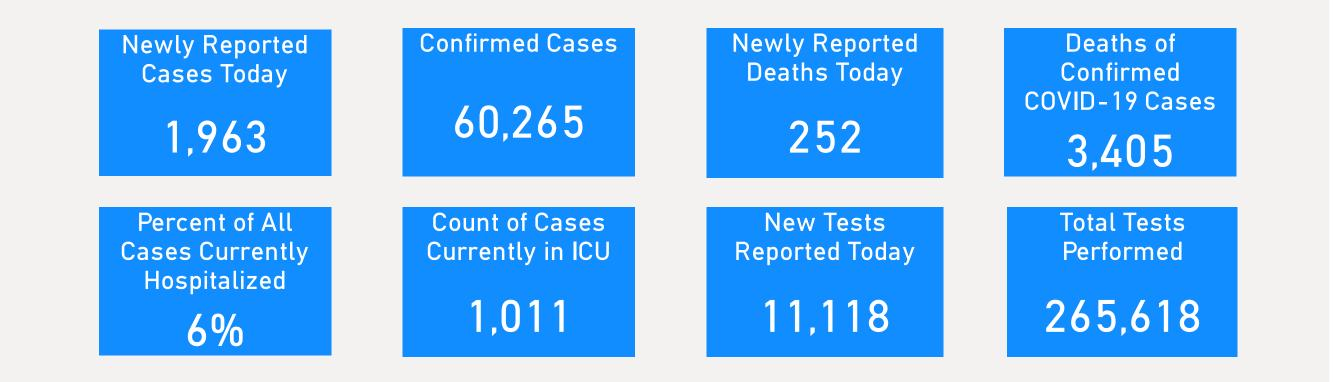


Massachusetts Department of Public Health COVID-19 Dashboard - Wednesday, April 29, 2020 **Overview**

This COVID-19 dashboard presents data in an easy to interpret way and enhances the information provided in the previous daily reports with trends and situational insights into the epidemic. While this dashboard includes the same information from the daily reports, it presents new visuals of data and displays trends over time.



Data Sources: COVID-19 Data provided by the Bureau of Infectious Disease and Laboratory Sciences, the Registry of Vital Records and Statistics, and MDPH survey of hospitals (hospital survey data are self-reported); Tables and Figures created by the Office of Population Health.

Note: all data are cumulative and current as of 10:00am on the date at the top of the page for all statistics except current hospitalizations/hospitalization trends, which are current as of 12:00pm.



Massachusetts Department of Public Health COVID-19 Dashboard - Wednesday, April 29, 2020 Table of Contents

Daily and Cumulative Confirmed Cases	Page 3
Daily and Cumulative Confirmed Cases Testing by Date	Page 4
Cases and Case Growth by County	Page 5
Prevalence by County	Page 6
Daily and Cumulative COVID-19 Hospitalizations	Page 7
Daily and Cumulative Deaths	Page 8
Cases and Case Rate by Age Group	Page 9
Hospitalizations & Hospitalization Rate by Age Group	Page 10
Deaths and Death Rate by Age Group	Page 11
Deaths and Death Rate by Age Group Deaths and Death Rate by County	Page 12
Deaths by Sex, Previous Hospitalization, & Underlying Conditions	Page 13
Cases, Hospitalizations, & Deaths by Race/Ethnicity	
COVID-19 Cases in Long-Term Care (LTC) Facilities	Page 15
COVID-19 Cases in Long-Term Care (LTC) Facilities Total Hospital Capacity by Region COVID Patient Census by Hospital	Page 16
COVID Patient Census by Hospital	Page 17
Nursing Homes, Rest Homes, and Skilled Nursing Facilities with 2+ Known COVID Cases	Page 19
Nursing Homes, Rest Homes, and Skilled Nursing Facilities with 2+ Known COVID Cases Assisted Living Residences with 2+ Known COVID Cases	Page 24
Daily Nursing Home, Rest Home, and Assisted Living Residence Testing Program	Page 27
PPE Distribution by Recipient Type and Geography	



3,500

3,000

2,500

2,000

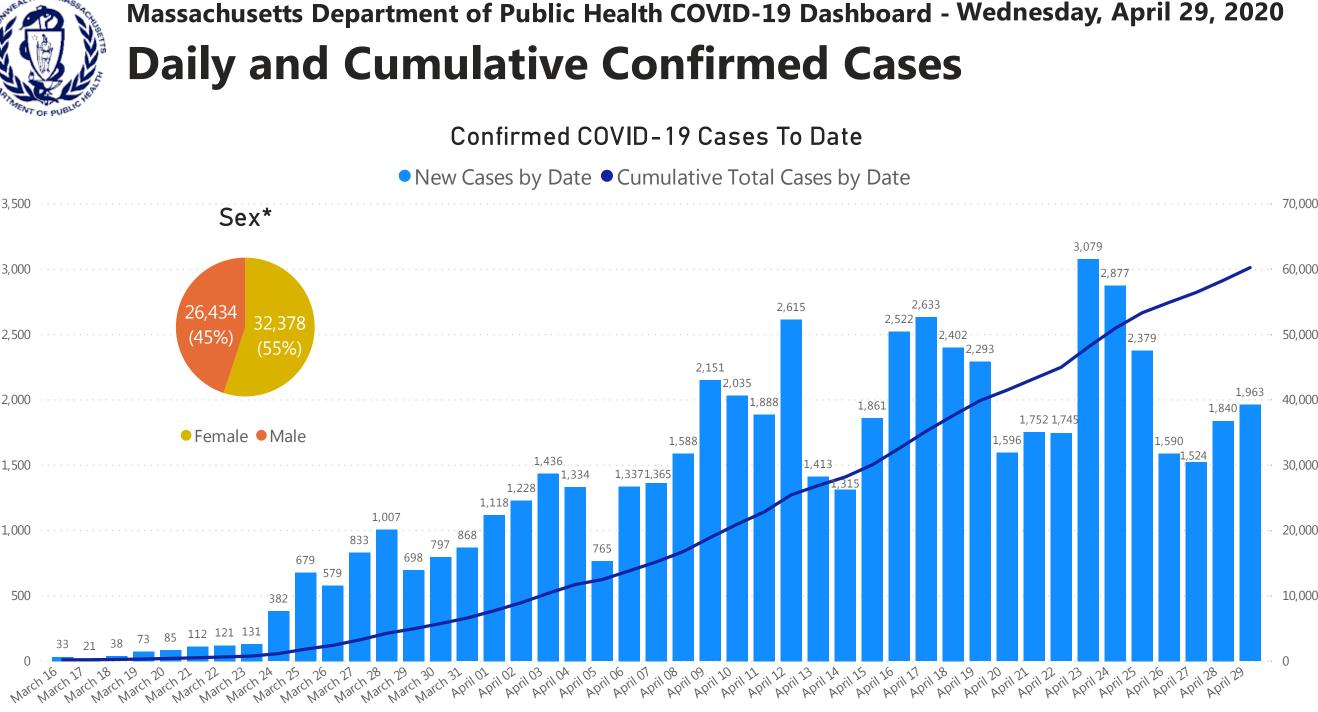
1,500

1,000

500

0

New Case Count



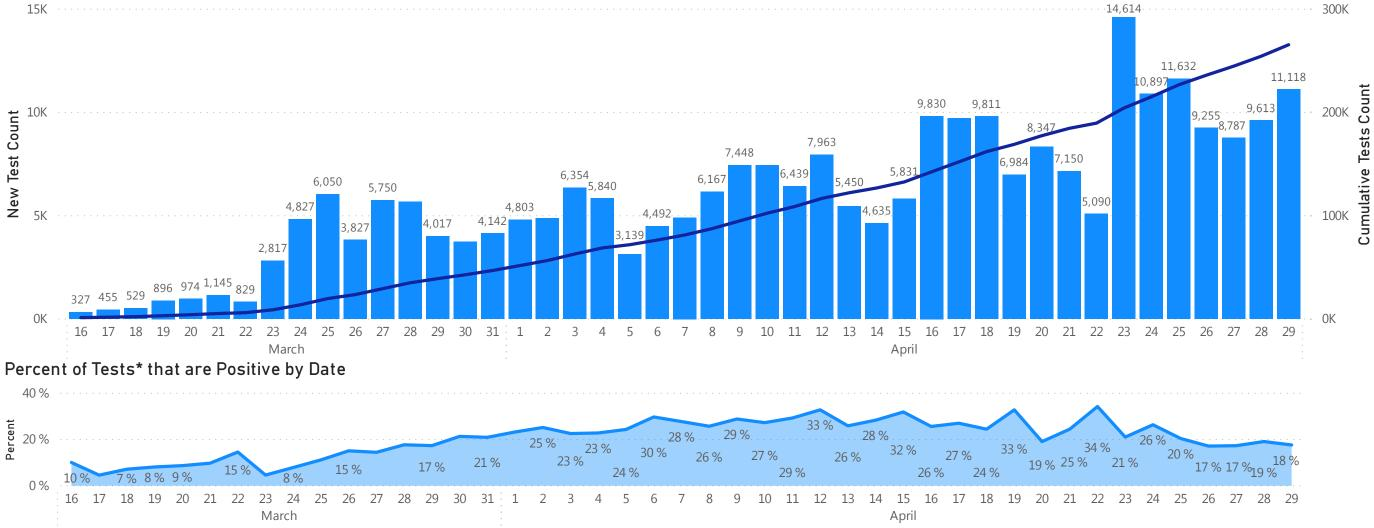
Data Sources: COVID-19 Data provided by the Bureau of Infectious Disease and Laboratory Sciences; Tables and Figures created by the Office of Population Health. Note: all data are cumulative and current as of 10:00am on the date at the top of the page; *Excludes unknown values

A DATE OF PUBLIC H

Massachusetts Department of Public Health COVID-19 Dashboard - Wednesday, April 29, 2020 **Testing by Date**

Number of Tests* Performed by Date

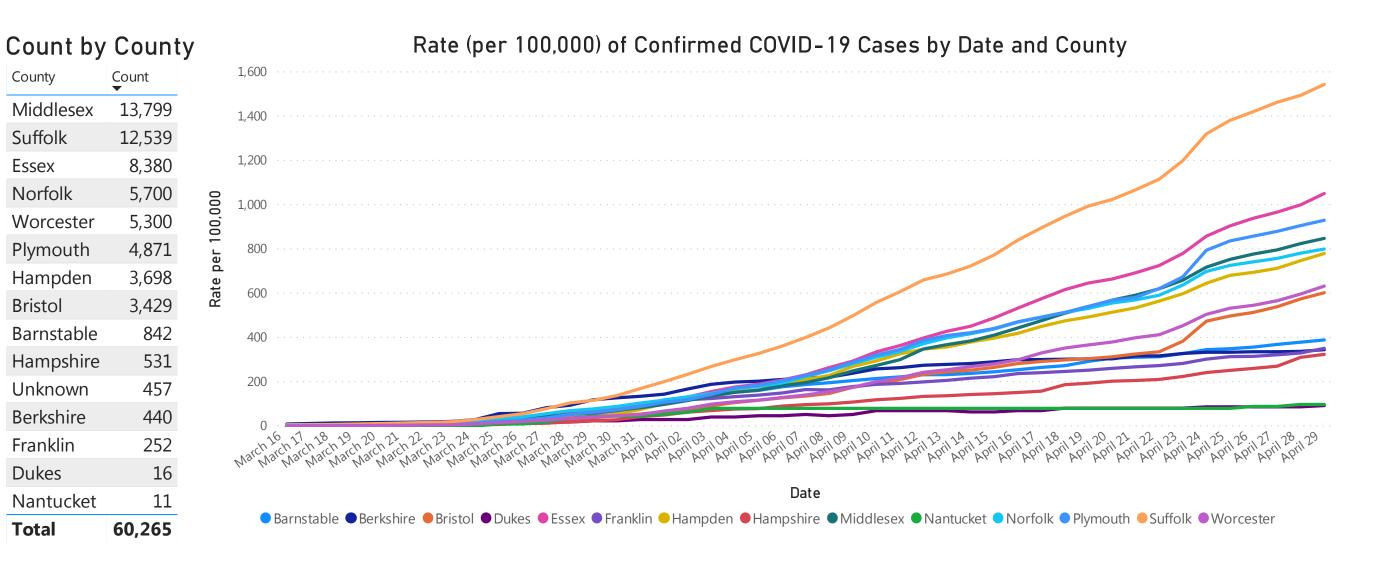
● New Tests Performed by Date ● Cumulative Tests Performed by Date



Data Sources: COVID-19 Data provided by the Bureau of Infectious Disease and Laboratory Sciences; Tables and Figures created by the Office of Population Health. Note: all data are cumulative and current as of 10:00am on the date at the top of the page; *The on-site mobile testing (nursing homes, assisted living residence, etc.) program launched as a pilot on 3/31, increasing daily capacity throughout the first week of April, and began testing at full facilities on April 9th. Numbers of test performed between 3/16 – 3/25 were updated today to include some additional results that were identified retrospectively.



Massachusetts Department of Public Health COVID-19 Dashboard - Wednesday, April 29, 2020 Cases and Case Growth by County

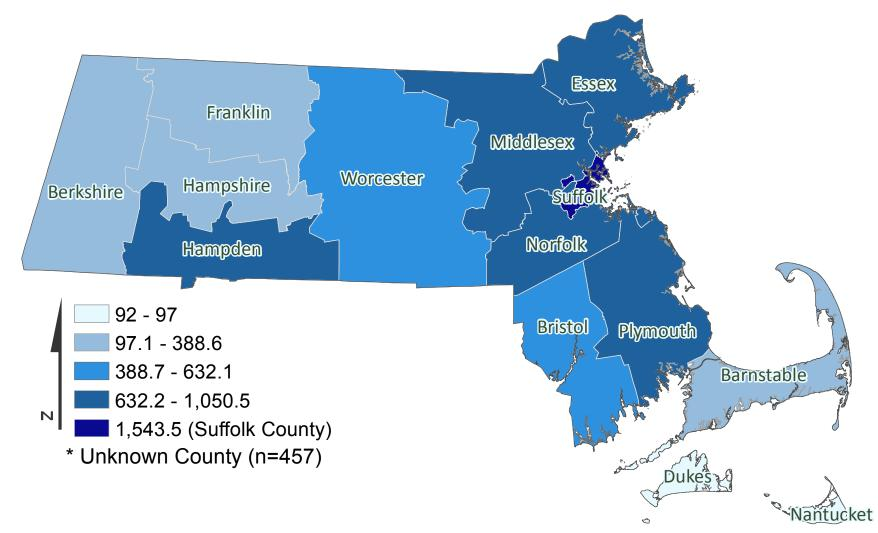


Data Sources: COVID-19 Data provided by the Bureau of Infectious Disease and Laboratory Sciences; County Population Estimates 2011-2018: Small Area Population Estimates 2011-2020, version 2018, Massachusetts Department of Public Health, Bureau of Environmental Health; Tables and Figures created by the Office of Population Health. Note: all data are cumulative and current as of 10:00am on the date at the top of the page.



Massachusetts Department of Public Health COVID-19 Dashboard - Wednesday, April 29, 2020 **Prevalence by County**

Rate (per 100,000) of Confirmed COVID-19 Cases by County (n=60,625)*



Data Sources: COVID-19 Data provided by the Bureau of Infectious Disease and Laboratory Sciences; Map created by the Office of Population Health; County Population Estimates 2011-2018: Small Area Population Estimates 2011-2020, version 2018, Massachusetts Department of Public Health, Bureau of Environmental Health; Note: All data are cumulative and current as of 10:00 am on the date at the top of the page.

6



Massachusetts Department of Public Health COVID-19 Dashboard - Wednesday, April 29, 2020 Daily and Cumulative COVID-19 Hospitalizations

New Hospitalizations by Date 1000 4,000 931 3,726 3,756 3,890 3.851 3.847 3,879 3,892 3,875 3,856 3,616 3,637 3,872 3,728 3,500 800 COVID-19 Cases Count New Hospitalizations Count Currently 3,000 600 Hospitalized **Fotal Hospitalizations** 2,507 2,435 2,507 2,5 3.856 2,500 2.302 262 2,000 183 200 1,677 1.632 133 131 89 83 61 1,500 32 38 0 1,370 -17 -19 -28 · 1,000 April 04 05 10 11 12 13 14 15 16 17 18 19 20 21 22 23 24 27 28 25 26 Date

Patients Reported as Hospitalized* with COVID-19 by Date

Data Sources: COVID-19 Data provided by the Bureau of Infectious Disease and Laboratory Sciences and MDPH survey of hospitals (hospital survey data are self-reported); Tables and Figures created by the Office of Population Health.

Notes: data are current as of 12:00pm on the date at the top of the page; *prior to 4/13 only confirmed cases were included in the hospitalization count data (light blue bars); starting 4/13 both confirmed and suspected cases are included (dark blue bars) 7

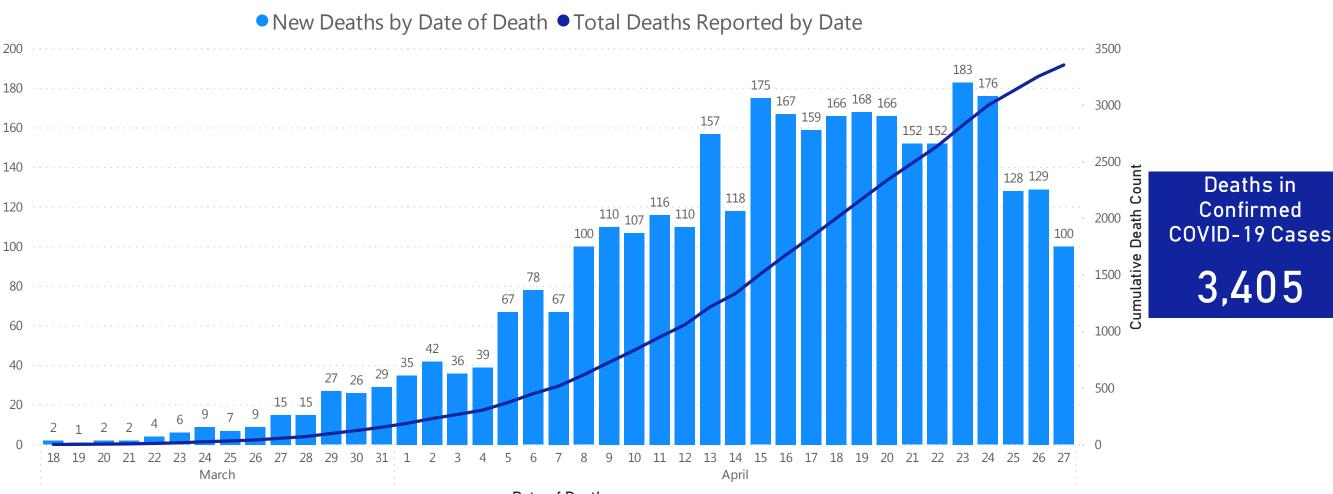


New Death Count

Massachusetts Department of Public Health COVID-19 Dashboard - Wednesday, April 29, 2020

Daily and Cumulative Deaths

Deaths* in Confirmed COVID-19 Cases by Date of Death

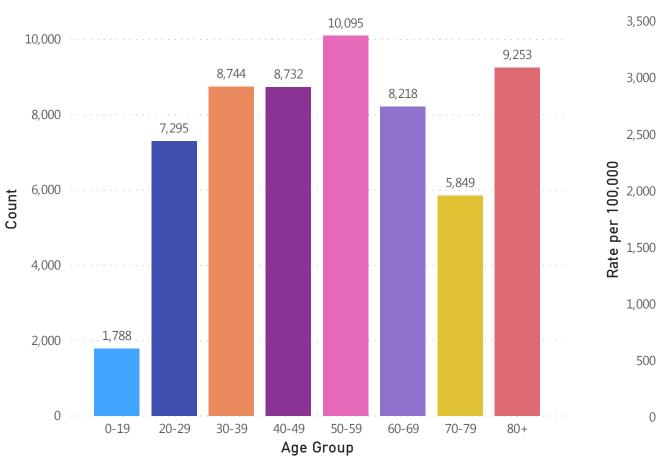


Date of Death

Data Sources: COVID-19 Data provided by the Bureau of Infectious Disease and Laboratory Sciences and the Registry of Vital Records and Statistics; Tables and Figures created by the Office of Population Health Note: all data are cumulative and current as of 10:00am on the date at the top of the page; *Counts on the trend chart do not match total number of deaths reported, as there is a several day lag in reporting by date of death.

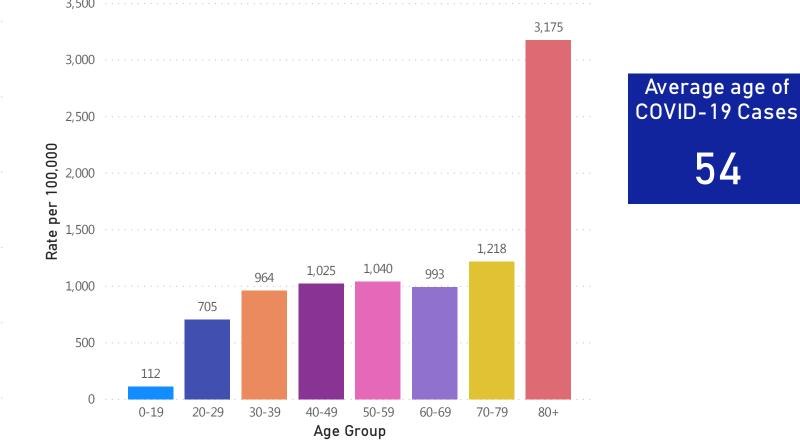


Massachusetts Department of Public Health COVID-19 Dashboard - Wednesday, April 29, 2020 Cases and Case Rate by Age Group



Confirmed COVID-19 Cases by Age Group

Rate (per 100,000) of Confirmed COVID-19 Cases by Age Group



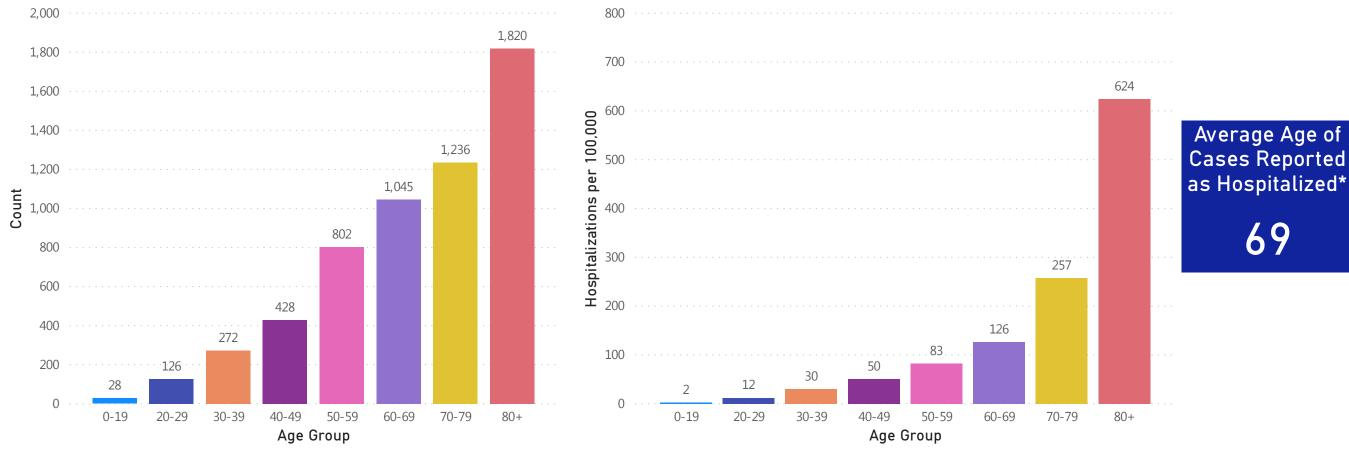
Data Sources: COVID-19 Data provided by the Bureau of Infectious Disease and Laboratory Sciences, Population Estimates 2011-2018: Small Area Population Estimates 2011-2020, version 2018; Tables and Figures created by the Office of Population Health.

Note: all data are cumulative and current as of 10:00am on the date at the top of the page



Massachusetts Department of Public Health COVID-19 Dashboard - Wednesday, April 29, 2020 Hospitalizations & Hospitalization Rate by Age Group

Confirmed COVID-19 Cases Reported as Hospitalized* by Age Group Rate (per 100,000) of Confirmed COVID-19 Cases Reported as Hospitalized* by Age Group

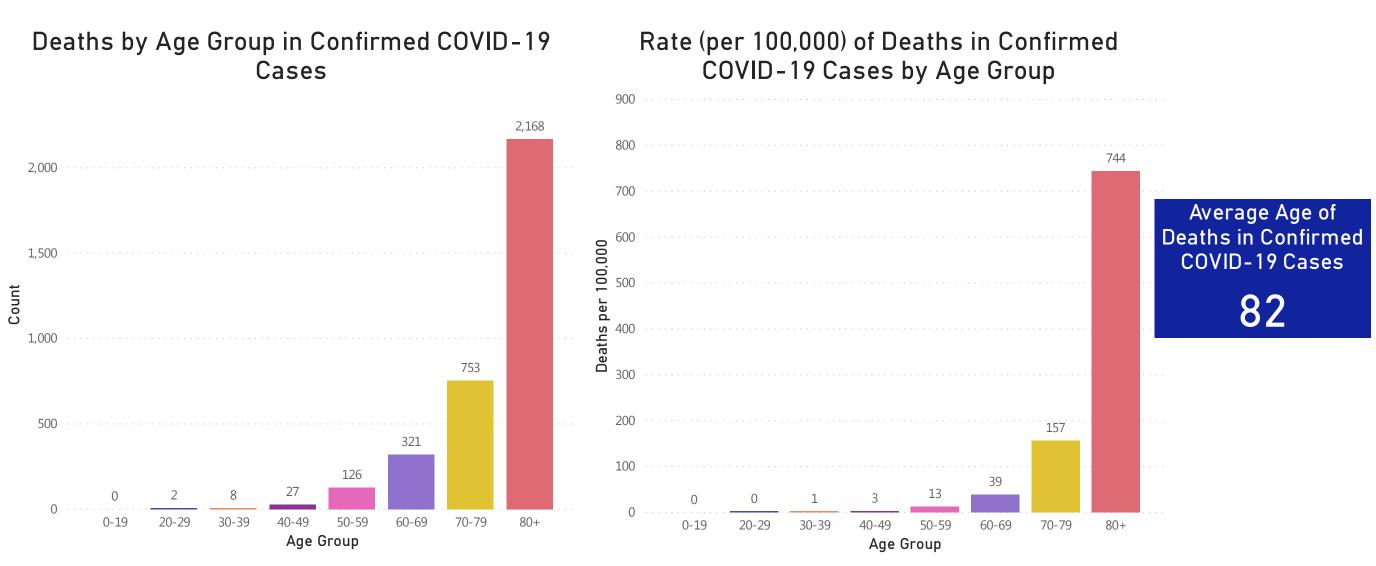


Data Sources: COVID-19 Data provided by the Bureau of Infectious Disease and Laboratory Sciences; Population Estimates 2011-2018: Small Area Population Estimates 2011-2020, version 2018; ; Tables and Figures created by the Office of Population Health.

Notes: all data are cumulative and current as of 10:00am on the date at the top of the page; *Hospitalization refers to status at any point in time, not necessarily the current status of the patient, demographic data on hospitalized patients collected retrospectively; analysis does not include all hospitalized patients and may not add up to data totals from hospital surveys



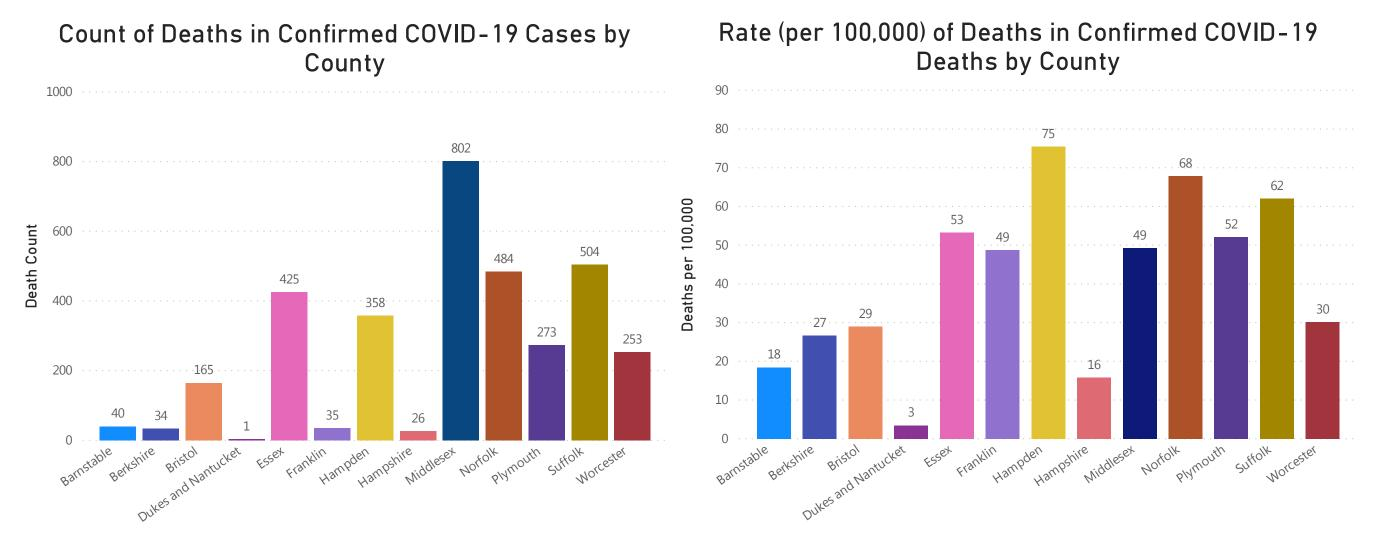
Massachusetts Department of Public Health COVID-19 Dashboard - Wednesday, April 29, 2020 Deaths and Death Rate by Age Group



Data Sources: COVID-19 Data provided by the Bureau of Infectious Disease and Laboratory Sciences and the Registry of Vital Records and Statistics; Population Estimates 2011-2018: Small Area Population Estimates 2011-2020, version 2018; Tables and Figures created by the Office of Population Health. Note: all data are cumulative and current as of 10:00am on the date at the top of the page



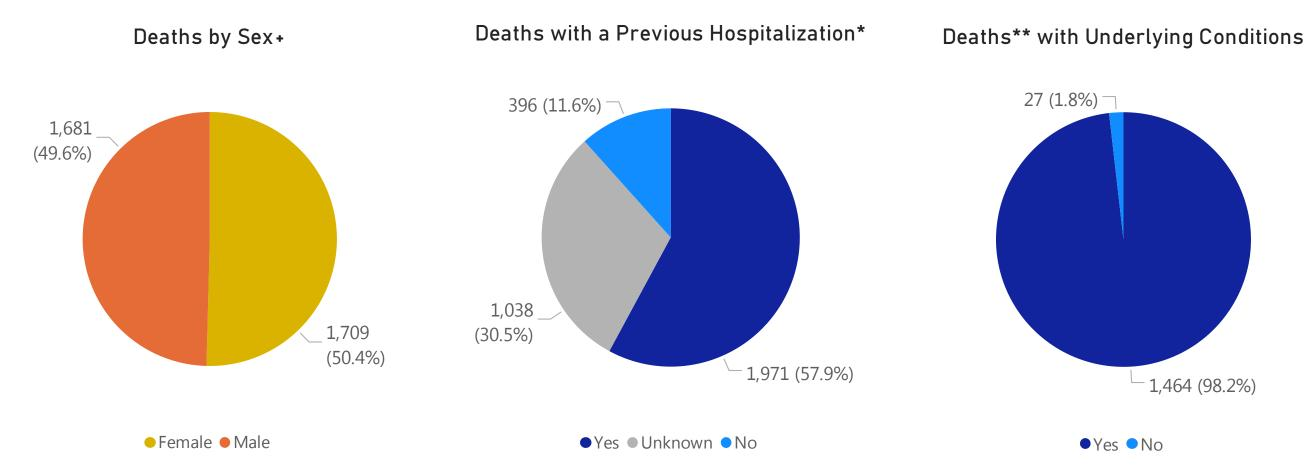
Massachusetts Department of Public Health COVID-19 Dashboard - Wednesday, April 29, 2020 Deaths and Death Rate by County



Data Sources: COVID-19 Data provided by the Bureau of Infectious Disease and Laboratory Sciences; County Population Estimates 2011-2018: Small Area Population Estimates 2011-2020, version 2018, Massachusetts Department of Public Health, Bureau of Environmental Health; Tables and Figures created by the Office of Population Health. Note: all data are cumulative and current as of 10:00am on the date at the top of the page



Massachusetts Department of Public Health COVID-19 Dashboard - Wednesday, April 29, 2020 Deaths by Sex, Previous Hospitalization, & Underlying Conditions



Data Sources: COVID-19 Data provided by the Bureau of Infectious Disease and Laboratory Sciences and the Registry of Vital Records and Statistics; Demographic data on hospitalized patients collected retrospectively; analysis does not include all hospitalized patients and may not add up to data totals from hospital survey; Tables and Figures created by the Office of Population Health. Note: all data are cumulative and current as of 10:00am on the date at the top of the page; *Hospitalized at any point in time, not necessarily the current status; **Only includes data from deaths following completed investigation, figures are updates as additional investigations are completed; + Excludes unknown values



Massachusetts Department of Public Health COVID-19 Dashboard - Wednesday, April 29, 2020 Cases, Hospitalizations, & Deaths by Race/Ethnicity

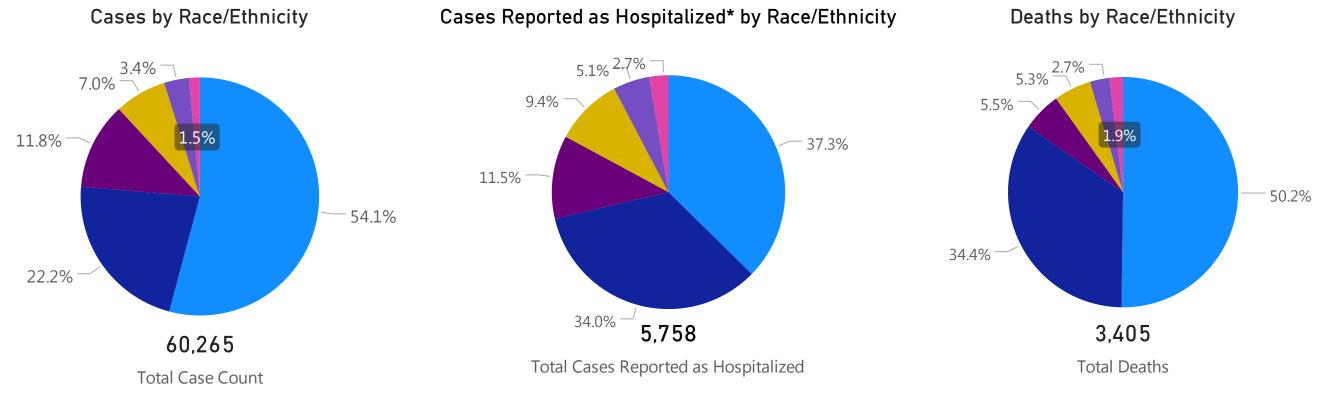
The following caveats apply to these data:

1. Information on race and ethnicity is collected and reported by laboratories, healthcare providers and local boards of health and may or may not reflect self-report by the individual case.

2. If no information is provided by any reporter on a case's race or ethnicity, DPH classifies it as missing.

3. A classification of unknown indicates the reporter did not know the race and ethnicity of the individual, the individual refused to provide information, or that the originating system does not capture the information. 4. Other indicates multiple races or that the originating system does not capture the information.

Note: COVID-19 testing is currently conducted by dozens of private labs, hospitals, and other partners and the Department of Public Health is working with these organizations and to improve data reporting by race and ethnicity, to better understand where, and on whom, the burden of illness is falling so the Commonwealth can respond more effectively. On 4/8, the Commissioner of Public Health issued an Order related to collecting complete demographic information for all confirmed and suspected COVID-19 patients.



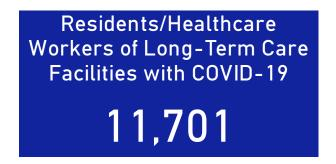
Hispanic
Non-Hispanic Asian
Non-Hispanic Black/African American
Non-Hispanic Other
Non-Hispanic White
Unknown/Missing

Data Sources: COVID-19 Data provided by the Bureau of Infectious Disease and Laboratory Sciences and the Registry of Vital Records and Statistics; Demographic data on hospitalized patients collected retrospectively; analysis does not include all hospitalized patients and may not add up to data totals from hospital survey; Tables and Figures created by the Office of Population Health.

Note: all data are cumulative and current as of 10:00am on the date at the top of the page; *Hospitalization refers to status at any point in time, not necessarily the current status of the patient/demographic data on hospitalized patients collected retrospectively; analysis does not include all hospitalized patients and may not add up to data totals from hospital surveys



Massachusetts Department of Public Health COVID-19 Dashboard - Wednesday, April 29, 2020 COVID-19 Cases in Long-Term Care (LTC) Facilities



Long-Term Care Facilities Reporting At Least One Case of COVID-19

313

COVID-19 Deaths Reported in Long-Term Care Facilities

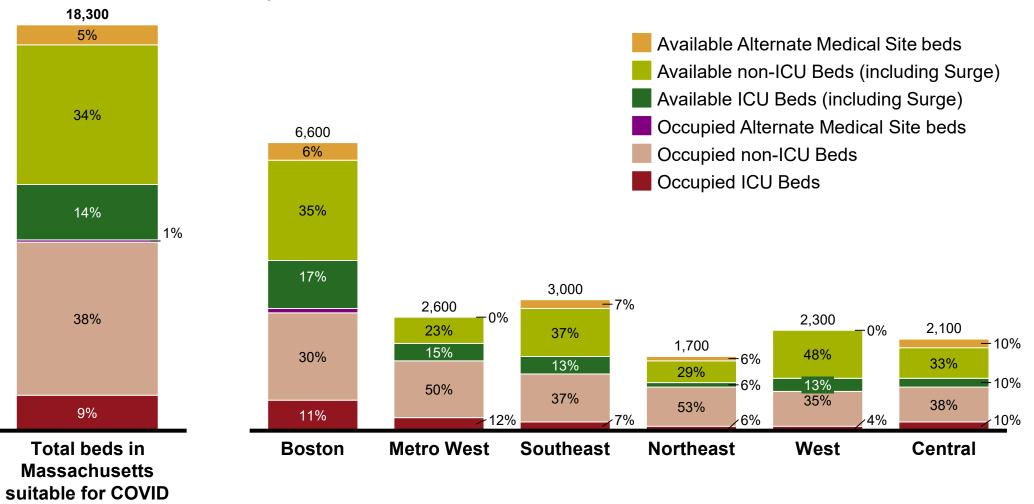
1,982

Data Sources: COVID-19 Data provided by the Bureau of Infectious Disease and Laboratory Sciences and the Registry of Vital Records and Statistics; Tables and Figures created by the Office of Population Health Note: all data are cumulative and current as of 10:00am on the date at the top of the page



Massachusetts Department of Public Health COVID-19 Dashboard – Wednesday, April 29, 2020 Total Hospital Capacity by Region

Data collected as of 4/28/2020 5:00pm



Occupancy/ availability as reported by hospitals to DPH.

Regions shown represent EOHHS Regions. Note that total bed estimates may change day-to-day due to hospitals updating surge planning. This data includes 4,900 unstaffed surge beds.



Massachusetts Department of Public Health COVID-19 Dashboard – Wednesday, April 29, 2020 COVID Patient Census by Hospital (1/2)

Data collected as of 4/28/2020 5:00pm

		Hospitalized Total COVID	
	Hospital county	patients - suspected and	Hospitalized COVID Patients in
Hospital Name	and zip code	confirmed (including ICU)	ICU - suspected and confirmed
Addison Gilbert Hospital	Essex - 01930	0	0
Anna Jaques Hospital	Essex - 01950	26	4
Athol Memorial Hospital	Worcester - 01331	0	0
Baystate Franklin Medical Center	Franklin - 01301	11	0
Baystate Medical Center	Hampden - 01199	107	16
Baystate Noble Hospital	Hampden - 01085	6	0
Baystate Wing Hospital	Hampden - 01069	5	0
Berkshire Medical Center	Berkshire - 01201	9	5
Beth Israel Deaconess Hospital - Milton	Norfolk - 02186	43	11
Beth Israel Deaconess Hospital - Needham	Norfolk - 02492	29	5
Beth Israel Deaconess Hospital - Plymouth	Plymouth - 02360	46	7
Beth Israel Deaconess Medical Center	Suffolk - 02215	268	96
Beverly Hospital	Essex - 01915	101	10
Boston Childrens Hospital	Suffolk - 02115	13	4
Boston Medical Center	Suffolk - 02118	259	62
Brigham and Womens - Faulkner	Suffolk - 02130	77	8
Brigham and Womens Hospital	Suffolk - 02115	184	78
Brockton Hospital	Plymouth - 02302	64	13
Cambridge Hospital	Middlesex - 02139	76	16
Cape Cod Hospital	Barnstable - 02601	18	4
Carney Hospital	Suffolk - 02124	59	16
Clinton Hospital	Worcester-01510	2	0
Cooley Dickinson Hospital	Hampshire - 01060	18	6
Emerson Hospital	Middlesex - 01742	46	6
Fairview Hospital	Berkshire - 01230	3	0
Falmouth Hospital	Barnstable - 02540	6	2
Good Samaritan Medical Center	Plymouth - 02301	105	14
Harrington Hospital	Worcester - 01550	9	1
Health Alliance-Leominster	Worcester - 01453	21	3
Heywood Hospital	Worcester - 01440	14	2
Holy Family Hospital	Essex - 01844	49	20
Holyoke Hospital	Hampden - 01040	39	4
Lahey Hospital Burlington	Middlesex - 01805	152	65



Massachusetts Department of Public Health COVID-19 Dashboard – Wednesday, April 29, 2020 COVID Patient Census by Hospital (2/2)

Data collected as of 4/28/2020 5:00pm

Hospital Name	Hospital county and zip code	Hospitalized Total COVID patients - suspected and confirmed (including ICU)	Hospitalized COVID Patients in ICU - suspected and confirmed
Lahey Hospital Peabody	Essex - 01960	0	0
Lawrence General Hospital	Essex - 01841	56	15
Lowell General Hospital	Middlesex - 01854	76	28
Marlborough Hospital	Middlesex - 01752	24	10
Marthas Vineyard Hospital	Dukes - 02557	0	0
Massachusetts General Hospital	Suffolk - 02114	458	146
Melrose Wakefield Hospital	Middlesex - 02176	56	9
Mercy Medical Center	Hampden - 01104	35	6
Merrimack Valley Hospital	Essex - 01830	0	0
MetroWest Medical Center Framingham	Middlesex - 01702	58	15
MetroWest Medical Center Natick	Middlesex - 01760	20	4
Milford Regional Medical Center	Worcester - 01757	42	9
Morton Hospital	Bristol - 02780	82	19
Mount Auburn Hospital	Middlesex - 02138	76	12
Nantucket Cottage Hospital	Nantucket - 02554	0	0
Nashoba Valley Medical Center	Middlesex - 01432	0	0
New England Baptist Hospital	Suffolk - 02120	1	0
Newton-Wellesley Hospital	Middlesex - 02462	82	15
North Shore Medical Center Salem	Essex - 01970	122	22
Norwood Hospital	Norfolk - 02062	59	6
Saint Vincent Hospital	Worcester - 01608	72	11
Saints Memorial Medical Center	Middlesex - 01852	2	0
South Shore Hospital	Norfolk - 02190	129	20
Southcoast Charlton Memorial Hospital	Bristol - 02720	36	10
St Annes Hospital	Bristol - 02721	1	0
St Elizabeths Medical Center	Suffolk - 02135	55	21
St Lukes Hospital	Bristol - 02740	54	10
Sturdy Memorial Hospital	Bristol - 02703	36	6
Tobey Hospital	Plymouth - 02571	18	4
Tufts Medical Center	Suffolk - 02111	88	53
UMass Memorial-Memorial Campus	Worcester - 01605	69	22
UMass Memorial-University Campus	Worcester - 01655	108	50
Winchester Hospital	Middlesex - 01890	74	10



Massachusetts Department of Public Health COVID-19 Dashboard – Wednesday, April 29, 2020 Nursing Homes, Rest Homes, and Skilled Nursing Facilities With 2+ Known COVID Cases (1/5)

		Total	Number of			Total	Number of
		Licensed	l confirmed			Licensed	confirmed
Facility	County	Beds	cases ¹	Facility	County	Beds	cases ¹
16 Acres Healthcare Center	Hampden County	120	>30	Benchmark SNR Living at the Commons	Middlesex County	81	10-30
Aberjona Nursing Center	Middlesex County	123	10-30	Benjamin Healthcare Center	Suffolk County	205	>30
Academy Manor	Essex County	174	>30	Bethany Skilled Nursing Facility	Middlesex County	169	<10
Advinia Care	Essex County	123	>30	Blair House of Milford	Worcester County	73	10-30
Advinia Care at Wilmington	Middlesex County	142	>30	Blaire House at Tewksbury	Middlesex County	131	<10
Advocate Health Care	Suffolk County	190	>30	Blaire House of Worcester	Worcester County	75	10-30
Agawam Health Care	Hampden County	176	<10	Blue Hills Health and Rehab Stoughton	Norfolk County	92	>30
Alden Court Nursing Care & Rehab	Bristol County	142	10-30	Blueberry Hill Rehabilitation and Healthcare Center	Essex County	132	10-30
Alliance Health at Abbott	Essex County	55	10-30	Bostonian Nursing and Rehab	Suffolk County	121	<10
Alliance Health at Baldwinville	Worcester County	94	>30	Bourne Manor Extended Care Facility	Barnstable County	142	<10
Alliance Health at Braintree	Norfolk County	101	>30	Braintree Manor HealthCare	Norfolk County	177	>30
Alliance Health at Marina Bay	Norfolk County	167	>30	Brandon Woods Dartmouth	Bristol County	118	>30
Alliance Health at Rosewood	Essex County	135	>30	Briarwood Rehabilitation & Healthcare Center	Norfolk County	120	>30
Alliance Health at West Acres	Plymouth County	130	>30	Brighton House Rehabiliation & Nursing Center	Suffolk County	78	10-30
Armenian Nursing & Rehab Center	Suffolk County	83	>30	Brockton Health Center	Plymouth County	123	>30
Attleboro Health Care	Bristol County	120	>30	Brush Hill Care Center	Norfolk County	160	10-30
Bay Path	Plymouth County	120	<10	Buckley-Greenfield Healthcare Center	Franklin County	120	>30
Baypointe Rehab Center	Plymouth County	169	>30	Cambridge Rehab & Nursing Center	Middlesex County	83	>30
Bear Hill Rehabilitation and Nursing Center	Middlesex County	169	>30	Campion Health & Wellness, Inc.	Middlesex County	70	<10
Bear Mountain Healthcare at Andover	Essex County	135	10-30	Cape Heritage Rehab and Health Care Center	Barnstable County	123	<10
Bear Mountain Healthcare at Reading	Middlesex County	123	>30	Cape Regency Rehabilitation & Health Care Center	Barnstable County	120	10-30
Bear Mountain Healthcare at Sudbury	Middlesex County	142	10-30	CareOne at Brookline	Norfolk County	120	>30
Bear Mountain Healthcare at Worcester	Worcester County	173	10-30	CareOne at Concord	Middlesex County	135	>30
Beaumont Rehab & Skilled Nursing Center - Natick	Middlesex County	53	>30	CareOne at Essex Park	Essex County	202	>30
Beaumont Rehabilitation and Skilled Nursing Center - Northborough	Worcester County	96	>30	CareOne at Holyoke	Hampden County	164	>30
Beaumont Rehabilitation and Skilled Nursing Center - Northbridge	Worcester County	154	>30	CareOne at Lexington	Middlesex County	211	>30
Beaumont Rehabilitation and Skilled Nursing Center - Westborough	Worcester County	152	>30	CareOne at Lowell	Middlesex County	160	>30
Beaumont at University Campus	Worcester County	164	10-30	CareOne at Millbury	Worcester County	154	>30
Belmont Manor Nursing Home	Middlesex County	156	>30	CareOne at Newton	Middlesex County	202	>30
Belvidere Health Center	Middlesex County	115	10-30	CareOne at Northampton	Hampshire County	125	>30

1. Staff and residents

Note: This list includes Nursing Homes, Rest Homes, and Skilled Nursing Facilities with at least 2 reported COVID-19 cases to date (staff and residents).

Assisted living residences are not currently included. The number of cases for a facility relies on the amount of testing conducted; facilities not included on this list may have COVID-19 cases that have not yet been identified. Some facilities have tested some or all residents only; some have also tested staff. A low number of cases may reflect that not all residents and staff have not been tested, not necessarily low prevalence Source: MAVEN



Massachusetts Department of Public Health COVID-19 Dashboard – Wednesday, April 29, 2020 Nursing Homes, Rest Homes, and Skilled Nursing Facilities With 2+ Known COVID Cases (2/5)

		Total	Number of			Total	Number of
		Licensed	confirmed			Licensed	confirmed
Facility	County	Beds	cases ¹	Facility	County	Beds	cases ¹
CareOne at Peabody	Essex County	150	>30	Eliot Center for Health and Rehab	Middlesex County	114	>30
CareOne at Randolph	Norfolk County	168	>30	Elizabeth Seton Residence	Norfolk County	84	>30
CareOne at Redstone	Hampden County	254	>30	Elmhurst Healthcare	Middlesex County	45	<10
CareOne at Weymouth	Norfolk County	154	>30	Fairhaven Healthcare Center of Lowell	Middlesex County	169	>30
CareOne at Wilmington	Middlesex County	132	>30	Fairview Commons Nursing & Rehabilitation	Berkshire County	146	<10
Carleton-Willard Village	Middlesex County	179	10-30	Fall River Healthcare	Bristol County	176	<10
Carlyle House	Middlesex County	55	>30	Fitchburg HealthCare	Worcester County	160	10-30
Casa de Ramana Rehabiliation Center	Middlesex County	124	>30	Garden Place Health Care	Bristol County	133	10-30
Cedar View Rehabilitation and Healthcare Center	Essex County	106	>30	Glen Ridge Nursing Care Center	Middlesex County	164	>30
Center for Extended Care at Amherst	Hampshire County	134	10-30	Gloucester HealthCare	Essex County	101	>30
Chapin Center	Hampden County	160	>30	Governor's Center	Hampden County	100	>30
Charlene Manor & Extended Care Facility	Franklin County	123	10-30	Greenwood Nursing and Rehab Center	Middlesex County	36	10-30
Chestnut Woods Rehab	Essex County	88	>30	Hancock Park Rehabilitation & Nursing Center	Norfolk County	142	10-30
Chetwynde Healthcare	Middlesex County	75	10-30	Hannah Duston Healthcare Center	Essex County	128	<10
Chicopee Rehab and Nursing Center	Hampden County	68	<10	Harbor House Nursing & Rehab Center	Plymouth County	142	10-30
Christopher House of Worcester	Worcester County	156	<10	Hathaway Manor Extended Care	Bristol County	142	<10
Coleman House	Worcester County	22	10-30	Hathorne Hill	Essex County	120	10-30
Colony Center for Health & Rehabilitation	Plymouth County	92	>30	Heathwood Healthcare	Middlesex County	73	10-30
Commons Residence at Orchard Cove	Norfolk County	45	>30	Hellenic Nursing & Rehab Center	Norfolk County	154	>30
Copley at Stoughton	Norfolk County	123	10-30	Heritage Hall East	Hampden County	123	>30
Countryside Health Care of Milford	Worcester County	109	<10	Heritage Hall North	Hampden County	124	10-30
Courtyard Nursing Care Center	Middlesex County	224	>30	Heritage Hall West	Hampden County	164	>30
D'Youville Senior Care	Middlesex County	208	>30	Highview of Northampton	Hampshire County	120	10-30
Day Brook Village Senior Living	Hampden County	92	>30	Holy Trinity Nursing and Rehabilitation Center	Worcester County	113	>30
Dedham Healthcare	Norfolk County	145	10-30	Hunt Nursing and Rehab Center	Essex County	120	>30
Den-Mar Health and Rehab Center	Essex County	76	10-30	JML Care Center Falmouth	Barnstable County	132	<10
Dexter House Healthcare	Middlesex County	130	10-30	Jeanne Jugan Residence - Little Sisters of the Poor	Middlesex County	84	<10
East Longmeadow Skilled Nursing Center	Hampden County	119	>30	Jeffrey and Susan Brudnick Center for Living	Essex County	180	>30
Eastpointe Rehabilitation	Suffolk County	195	>30	Jesmond Nursing Home	Essex County	57	10-30
Elaine Center at Hadley	Hampshire County	154	<10	Jewish Healthcare Center - Worcester	Worcester County	141	>30

1. Staff and residents

Note: This list includes Nursing Homes, Rest Homes, and Skilled Nursing Facilities with at least 2 reported COVID-19 cases to date (staff and residents).



Massachusetts Department of Public Health COVID-19 Dashboard – Wednesday, April 29, 2020 Nursing Homes, Rest Homes, and Skilled Nursing Facilities With 2+ Known COVID Cases (3/5)

		Total	Number of			Total	Number of
Facility	County	Licensed Beds	confirmed cases ¹	Facility	County	Licensed Beds	confirmed cases ¹
John Adams Healthcare Center	Norfolk County	71	<10	Marlborough Hills Rehab & Healthcare Center	Middlesex County	196	>30
John Scott House Nursing & Rehab	Norfolk County	138	>30	Mary Ann Morse Nursing & Rehab Center	Middlesex County	124	>30
Julian J Levitt Family Nursing Home	Hampden County	200	>30	Masconomet Healthcare Center	Essex County	123	>30
Katzman Family Center For Living	Suffolk County	120	>30	Mattapan Health and Rehab	Suffolk County	85	10-30
Knollwood Nursing Center	Worcester County	82	<10	Mayflower Place Nursing and Rehab West Yarmouth	Barnstable County	72	<10
Lafayette Rehab & Skilled Nursing	Essex County	65	10-30	Meadow Green Rehabilitation and Nursing Cente	Middlesex County	123	>30
Laurel Ridge Rehab and Skilled Care Center	Suffolk County	120	10-30	Medford Rehabilitation & Nursing Center	Middlesex County	142	>30
Ledgewood Skilled Nursing and Rehabilitation Center	Essex County	123	10-30	Medway Country Manor Skilled Nursing & Rehab	Norfolk County	123	10-30
Leonard Florence Center for Living	Suffolk County	100	10-30	Melrose Healthcare	Middlesex County	106	10-30
Life Care Center of Attleboro	Bristol County	123	>30	Merrimack Valley Health Center	Essex County	203	<10
Life Care Center of Merrimack Valley	Middlesex County	124	>30	Milford Center	Worcester County	135	>30
Life Care Center of Plymouth	Plymouth County	150	10-30	Mont Marie Rehabilitation & Healthcare Center	Hampden County	84	10-30
Life Care Center of Raynham	Bristol County	154	>30	Mt. St. Vincent Nursing Home	Hampden County	125	10-30
Life Care Center of Stoneham	Middlesex County	94	>30	Neville Center	Middlesex County	112	>30
Life Care Center of Wilbraham	Hampden County	123	10-30	Nevins Nursing & Rehab Center	Essex County	153	>30
Life Care Center of the North Shore	Essex County	123	>30	New England Homes for the Deaf, Inc	Essex County	81	<10
Life Care Center of the South Shore	Plymouth County	117	<10	NewBridge on the Charles	Norfolk County	48	>30
LifeCare Center of West Bridgewater	Plymouth County	150	10-30	Newfield House Convalescent Home	Plymouth County	100	10-30
Lifecare Center of Nashoba Valley	Middlesex County	120	>30	Northwood Rehabilitation and Healthcare Center	Middlesex County	123	>30
Lighthouse Nursing Care Center	Suffolk County	123	>30	Norwood Healthcare	Norfolk County	170	>30
Loomis Lakeside at Reeds Landing	Hampden County	15	10-30	Notre Dame Long Term Care Center	Worcester County	123	10-30
Lutheran Rehabilitation and Skilled Care Center	Worcester County	150	<10	Oak Knoll Nursing Home	Middlesex County	123	10-30
Lydia Taft House	Worcester County	53	<10	Oakhill Healthcare	Plymouth County	123	10-30
MI Nursing and Restorative Center	Essex County	250	>30	Our Lady's Haven Skilled Nursing & Rehabilitative Care	Bristol County	117	<10
Madonna Mannor Nursing Home	Bristol County	129	>30	Oxford Rehab & Healthcare	Essex County	120	>30
Maples Rehab & Nursing Center	Norfolk County	144	<10	Palm Skilled Nursing Center	Middlesex County	124	>30
Maplewood Rehab and Nursing	Essex County	120	<10	Park Avenue Health Center	Middlesex County	89	>30
Marian Manor	Suffolk County	355	>30	Park Place Nursing & Rehabilitation Center	Suffolk County	53	10-30
Marion Manor of Taunton	Bristol County	116	<10	Parkway Health & Rehabilitation Center	Suffolk County	141	>30
Marist Hill Nursing & Rehabilitation Center	Middlesex County	123	>30	Parsons Hill Rehab and Health Care Center	Worcester County	162	>30

1. Staff and residents

Note: This list includes Nursing Homes, Rest Homes, and Skilled Nursing Facilities with at least 2 reported COVID-19 cases to date (staff and residents).



Massachusetts Department of Public Health COVID-19 Dashboard – Wednesday, April 29, 2020 Nursing Homes, Rest Homes, and Skilled Nursing Facilities With 2+ Known COVID Cases (4/5)

Facility	County	Total Licensed Beds	Number of confirmed cases ¹	Facility	County		Number of confirmed cases ¹
Penacook Place	Essex County	160	>30	Sherrill House	Suffolk County	196	>30
Phillips Manor Nursing Home	Essex County	29	10-30	Shrewsbury Nursing & Rehab Center	Worcester County	99	10-30
Pilgrim Rehabilitation and Skilled Nursing Facility	Essex County	152	>30	Soldiers' Home Chelsea	Suffolk County	88	>30
Pine Knoll Nursing	Middlesex County	81	>30	Soldiers' Home in Holyoke	Hampden County	247	>30
Pleasant Bay Nursing	Barnstable County	135	>30	South Dennis Healthcare Center	Barnstable County	128	10-30
Pleasant Street Rest Home	Bristol County	60	10-30	South Shore Rehabilitation	Plymouth County	96	>30
Poet's Seat	Franklin County	63	10-30	Southeast Health Care Center	Bristol County	171	>30
Pope Nursing home	Norfolk County	49	>30	Southpointe Rehab Center	Bristol County	152	>30
Prescott House	Essex County	126	10-30	Southwood at Norwell Nursing	Plymouth County	142	10-30
Presentation Rehabilitation & Skilled Care Center	Suffolk County	122	>30	Spaulding Nursing & Therapy Center - Brighton	Suffolk County	123	10-30
Queen Anne Nursing Home	Plymouth County	106	>30	St. Joseph Rehabilitation and Nursing	Suffolk County	123	>30
Quincy Health & Rehabilitation Center	Norfolk County	126	>30	St. Joseph's Manor	Plymouth County	118	>30
Recuperative Services Unit - Hebrew Rehabiliation Center	Suffolk County	50	>30	St. Mary Health Care Center	Worcester County	172	>30
Rehabilitation and Nursing Center at Everett	Middlesex County	183	>30	St. Patrick's Manor	Middlesex County	333	>30
Reservoir Center for Health & Rehab	Middlesex County	144	<10	Sterling Village	Worcester County	143	<10
Revolution Charlwell	Norfolk County	124	>30	Stone Rehabilitation & Senior Living	Middlesex County	82	>30
Revolution Kimwell	Bristol County	124	<10	Stonehedge Rehab	Suffolk County	79	>30
River Terrace Rehab and Healthcare Center	Worcester County	82	10-30	Sudbury Pine Extended Care	Middlesex County	92	<10
Rivercrest Long Term Care	Middlesex County	42	10-30	Sunny Acres Nursing and Rehab	Middlesex County	93	10-30
Royal Braintree Nursing and Rehab	Norfolk County	204	>30	Sutton Hill Center	Essex County	142	10-30
Royal Cape Cod Nursing Center	Barnstable County	99	>30	The Boston Home	Suffolk County	96	<10
Royal Meadow View Center	Middlesex County	113	>30	The Brentwood Rehabilitation and Healthcare Center	Essex County	159	>30
Royal Norwell Nursing and Rehabilitation	Plymouth County	86	10-30	The Ellis Nursing and Rehabilitation Center	Norfolk County	191	>30
Royal Wood Mill Center	Essex County	94	>30	The German Center for Extended Care	Suffolk County	31	>30
Sachem Center for Health & Rehabilitation	Plymouth County	111	>30	The Guardian Center	Plymouth County	123	>30
Sacred Heart Nursing Home	Bristol County	217	>30	The Highlands	Worcester County	168	>30
Sancta Maria Nursing Facility	Middlesex County	141	>30	The Meadows	Essex County	60	<10
Sarah Brayton Nursing Center	Bristol County	183	<10	The Meadows of Central Massachusetts	Worcester County	135	>30
Serenity Hill Nursing Home	Norfolk County	44	10-30	The Newton Wellesley Center for Alzheimers Care	Norfolk County	110	>30
Seven Hills At Groton	Middlesex County	83	<10	The Pavilion	Barnstable County	82	<10

1. Staff and residents

Note: This list includes Nursing Homes, Rest Homes, and Skilled Nursing Facilities with at least 2 reported COVID-19 cases to date (staff and residents).



Massachusetts Department of Public Health COVID-19 Dashboard – Wednesday, April 29, 2020 Nursing Homes, Rest Homes, and Skilled Nursing Facilities With 2+ Known COVID Cases (5/5)

N < N < N < N </p>

Facility	County	Total Licensed Beds	Number of confirmed cases ¹
Timothy Daniels House	Middlesex County	40	<10
Town & Country Health Care Center	Middlesex County	80	<10
Tremont Rehabilitation	Plymouth County	104	>30
Twin Oaks Rehab	Essex County	101	>30
VA Brockton Hospital (subacute rehab and nursing center)	Plymouth County	36	10-30
Vero Health and Rehab of Hampden	Hampden County	100	<10
Vero Health and Rehab of Wilbraham	Hampden County	135	>30
Wachusett Manor	Worcester County	96	>30
Wakefield Center	Middlesex County	149	>30
Walpole Healthcare Nursing Home	Norfolk County	90	>30
Watertown Health Center	Middlesex County	163	>30
Waterview Lodge	Middlesex County	103	10-30
Webster Manor Rehabilitation & Health Care Center	Worcester County	135	<10
Webster Park Rehabilitation & Healthcare Center	Plymouth County	110	>30
Wedgemere Healthcare	Bristol County	94	10-30
West Newton HealthCare	Middlesex County	123	10-30
West Revere Health Center	Suffolk County	119	10-30
West Roxbury Health and Rehab Center	Suffolk County	76	10-30
West Side House	Worcester County	91	<10
Westborough Healthcare	Worcester County	117	>30
Westford House	Middlesex County	123	>30
Williamstown Commons	Berkshire County	180	>30
Willow Manor	Middlesex County	90	<10
Winchester Nursing Center	Middlesex County	121	<10
Windsor Nursing & Retirement Home	Barnstable County	120	<10
Wingate at Chestnut HIII	Norfolk County	135	10-30
Wingate at Harwich	Barnstable County	135	<10
Wingate at Haverhill	Essex County	146	>30
Wingate at Needham	Norfolk County	142	10-30
Wingate at Sharon	Norfolk County	66	<10

		Total M Licensed o	Number of confirmed
Facility	County	Beds	cases ¹
Wingate at Silver Lake	Plymouth County	164	<10
Wingate at Weston	Middlesex County	160	>30
Woburn Nursing Center, Inc.	Middlesex County	140	10-30
Worcester Health Center	Worcester County	160	>30
Worcester Rehabilitation	Worcester County	160	>30

1. Staff and residents

Note: This list includes Nursing Homes, Rest Homes, and Skilled Nursing Facilities with at least 2 reported COVID-19 cases to date (staff and residents).



Massachusetts Department of Public Health COVID-19 Dashboard – Wednesday, April 29, 2020 Assisted Living Residences With 2+ Known COVID Cases (1/3)

Data collected as of 4/29/2020 8:00am		Maximum Capacity	Number of confirmed			Maximum Capacity	Number of confirmed
Facility	County		cases ¹	Facility	County		cases ¹
Adelaide of Newton Centre	Middlesex County	61	<10	Brigham House	Middlesex County	62	<10
All American Assisted Living at Hanson	Plymouth County	96	10-30	Brightview Arlington	Middlesex County	93	<10
All American Assisted Living at Raynham	Bristol County	112	<10	Brightview Concord River	Middlesex County	93	<10
All American Assisted Living at Wrentham	Norfolk County	122	10-30	Brightview Danvers	Essex County	84	10-30
Allerton House at Harbor Park	Plymouth County	78	<10	Brightview of North Andover	Essex County	123	10-30
Allerton House at Proprietors Green	Plymouth County	110	<10	Broadview	Worcester County	63	10-30
Allerton House at The Village at Duxbury	Plymouth County	36	<10	Brookdale Attleboro	Bristol County	151	<10
Armbrook Assisted Living	Hampden County	84	>30	Brookdale Cape Cod	Barnstable County	118	<10
Artis Senior Living of Reading	Middlesex County	64	<10	Brookdale Cushing Park	Middlesex County	116	<10
Atria Fairhaven	Bristol County	91	10-30	Brookdale Quincy Bay	Norfolk County	150	<10
Atria Longmeadow Place	Middlesex County	114	<10	Cadbury Commons	Middlesex County	80	>30
Atria Maplewood Place	Middlesex County	105	<10	Cape Cod Senior Residences at Pocasset	Barnstable County	60	10-30
Atria Marina Place	Norfolk County	130	<10	Carriage House at Lee's Farm	Middlesex County	63	10-30
Atria Woodbriar Place	Barnstable County	149	<10	Chestnut Knoll at Glenmeadow	Hampden County	34	<10
Atrium at Faxon Woods	Norfolk County	60	<10	Chestnut Park at Cleveland Circle	Suffolk County	88	<10
Atrium at Veronica Drive	Essex County	62	<10	Christopher Heights of Attleboro	Bristol County	81	<10
Autumn Glen at Dartmouth	Bristol County	87	<10	Christopher Heights of Belchertown	Hampshire County	95	<10
Avita of Needham	Norfolk County	70	<10	Christopher Heights of Worcester	Worcester County	80	10-30
Bayberry at Emerald Court	Middlesex County	119	<10	Clifton Assisted Living Community	Bristol County	66	<10
Benchmark Senior Living at Clapboardtree	Norfolk County	115	<10	Cohen Florence Levine Estates	Suffolk County	69	<10
Benchmark Senior Living at Forge Hill	Norfolk County	109	<10	Coleman House	Worcester County	22	<10
Benchmark Senior Living at Robbins Brook	Middlesex County	89	<10	Compass on the Bay	Suffolk County	55	10-30
Benchmark Senior Living at The Commons in Lincoln	Middlesex County	81	<10	Concord Park	Middlesex County	86	<10
Benchmark Senior Living at Woburn	Middlesex County	97	10-30	Connemara Senior Living Campello	Plymouth County	109	<10
Bertram House of Swampscott	Essex County	70	<10	Cornerstone at Canton	Norfolk County	92	10-30
Billerica Crossings	Middlesex County	78	<10	Cornerstone at Milford	Worcester County	90	10-30
Blaire House at Tewksbury Assisted Living	Middlesex County	35	<10	Country Club Heights	Middlesex County	107	10-30
Bridges by EPOCH at Pembroke	Plymouth County	54	<10	East Village Place	Hampden County	77	<10
Bridges by EPOCH at Sudbury	Middlesex County	54	10-30	Evans Park at Newton Corner	Middlesex County	115	<10
Bridges by EPOCH at Westford	Middlesex County	56	<10	Florence & Chafetz Home for Specialized Care	Suffolk County	36	<10

1. Staff and residents

Note: This list includes Assisted Living Residences with at least 2 reported COVID-19 cases to date (staff and residents).

The number of cases for a facility relies on the amount of testing conducted; facilities not included on this list may have COVID-19 cases that have not yet been identified.

Some facilities have tested some or all residents only; some have also tested staff. A low number of cases may reflect that not all residents and staff have not been tested, not necessarily low prevalence

Source: Self-reported data from ALRs to Office of Elder Affairs



Massachusetts Department of Public Health COVID-19 Dashboard – Wednesday, April 29, 2020 Assisted Living Residences With 2+ Known COVID Cases (2/3)

Data collected as of 4/29/2020 8:00am		Maximum Capacity	Number of confirmed			Maximum Capacity	Number of confirmed
Facility	County		cases ¹	Facility	County		cases ¹
Gery & Emil Eisenberg Residence	Worcester County	80	10-30	RiverCourt Residences	Middlesex County	66	<10
Goddard House	Norfolk County	119	10-30	Robbie's Place	Middlesex County	22	<10
Golden Pond Assisted Living	Middlesex County	173	<10	Rogerson House	Suffolk County	68	<10
Harriett and Ralph Kaplan Estates	Essex County	133	10-30	Ruggles Assisted Living	Suffolk County	Unk	<10
Haverhill Crossings	Essex County	109	<10	Ruth's House	Hampden County	82	<10
Hearthstone at Choate	Middlesex County	25	<10	Scandinavian Living Center	Middlesex County	40	10-30
Heights Crossing	Plymouth County	107	>30	Springhouse	Suffolk County	85	10-30
Heritage at Framingham	Middlesex County	102	<10	Stafford Hill Assisted Living	Plymouth County	89	10-30
Heritage Woods	Hampden County	1115	<10	Standish Village at Lower Mills	Suffolk County	108	>30
Herrick House	Essex County	90	10-30	Stone Hill at Andover	Essex County	109	<10
John Bertram House	Essex County	27	<10	Sunrise at Gardner Park	Essex County	62	<10
Landmark at Monastery Heights	Hampden County	120	10-30	Sunrise of Arlington	Middlesex County	95	>30
Landmark at Ocean View	Essex County	91	10-30	Sunrise of Braintree	Norfolk County	79	10-30
Laurelwood at The Pinehills	Plymouth County	83	<10	Sunrise of Burlington	Middlesex County	126	10-30
Life Care Center of Stoneham	Middlesex County	18	<10	Sunrise of Leominster	Worcester County	85	<10
Loomis Lakeside at Reeds Landing	Hampden County	15	<10	Sunrise of Lynnfield	Essex County	94	10-30
Maplewood at Brewster	Barnstable County	153	<10	Sunrise of Norwood	Norfolk County	88	10-30
Maplewood at Weston	Middlesex County	130	<10	Sunrise of Wayland	Middlesex County	74	10-30
Marguerite's House	Essex County	106	<10	Sunrise of Weston	Middlesex County	34	<10
Mason Wright Assisted Living	Hampden County	99	>30	Susan Bailis Assisted Living Community	Suffolk County	136	<10
Methuen Village at Riverwalk Park	Essex County	95	10-30	The Arbors at Stoneham	Middlesex County	89	10-30
Neville Place	Middlesex County	73	<10	The Arbors at Stoughton	Norfolk County	91	>30
New Horizons at Choate	Middlesex County	40	<10	The Arbors at Taunton	Bristol County	87	>30
NewBridge on the Charles	Norfolk County	94	<10	The Arbors at Westfield	Hampden County	90	10-30
Notre Dame du Lac	Worcester County	166	>30	The Branches of Framingham	Middlesex County	104	<10
Orchard Hill	Middlesex County	80	<10	The Branches of Marlboro	Middlesex County	104	<10
Orchard Valley of Wilbraham	Hampden County	66	<10	The Branches of North Attleboro	Bristol County	104	<10
Plymouth Crossings	Plymouth County	70	10-30	The Falls at Cordingly Dam	Middlesex County	93	>30
Providence House	Suffolk County	139	10-30	The Gables at Winchester	Middlesex County	141	<10
Putnam Farm at Danvers	Essex County	84	>30	The Inn at Silver Lake	Plymouth County	93	10-30

1. Staff and residents

Note: This list includes Assisted Living Residences with at least 2 reported COVID-19 cases to date (staff and residents).

The number of cases for a facility relies on the amount of testing conducted; facilities not included on this list may have COVID-19 cases that have not yet been identified.

Some facilities have tested some or all residents only; some have also tested staff. A low number of cases may reflect that not all residents and staff have not been tested, not necessarily low prevalence

Source: Self-reported data from ALRs to Office of Elder Affairs



Massachusetts Department of Public Health COVID-19 Dashboard – Wednesday, April 29, 2020 Assisted Living Residences With 2+ Known COVID Cases (3/3)

Data collected as of 4/2	Maximum Capacity	Number of confirmed	
Facility	County		cases ¹
The Linden at Danvers	Essex County	116	<10
The Linden at Dedham	Norfolk County	113	<10
The Parc at Harbor View Senior Living	Suffolk County	73	<10
The Residence at Five Corners	Bristol County	90	<10
The Residence at Pearl Street	Middlesex County	89	10-30
The Residence at Vinnin Square	Essex County	88	<10
The Rubin Home Assisted Living	Essex County	16	<10
The Sabb Residence	Middlesex County	62	<10
The Woodlands Inn at Edgewood	Essex County	40	<10
Traditions of Wayland	Middlesex County	81	10-30
Village at Willow Crossings	Bristol County	118	10-30
Waltham Crossings	Middlesex County	112	>30
Waterstone at Wellesley	Norfolk County	52	<10
White Oak Cottages	Norfolk County	24	<10
Whitney Place at Natick	Middlesex County	106	<10
Whitney Place at Northborough	Worcester County	83	<10
Whitney Place at Northbridge	Worcester County	30	<10
Whitney Place at Sharon	Norfolk County	91	<10
Windrose at Weymouth	Norfolk County	53	10-30
Windrose at Woburn	Middlesex County	33	10-30
Windsor Place of Wilmington	Middlesex County	101	<10
Wingate Residences at Haverhill	Essex County	69	10-30
Wingate Residences at Needham	Norfolk County	101	>30
Wood Haven Senior Living	Middlesex County	58	10-30
Youville House Assisted Living Residence, Inc.	Middlesex County	143	<10
Youville Place	Middlesex County	101	10-30
Zelma Lacey House	Suffolk County	83	<10

1. Staff and residents

Note: This list includes Assisted Living Residences with at least 2 reported COVID-19 cases to date (staff and residents).

The number of cases for a facility relies on the amount of testing conducted; facilities not included on this list may have COVID-19 cases that have not yet been identified.

Some facilities have tested some or all residents only; some have also tested staff. A low number of cases may reflect that not all residents and staff have not been tested, not necessarily low prevalence Source: Self-reported data from ALRs to Office of Elder Affairs



Massachusetts Department of Public Health COVID-19 Dashboard – Wednesday, April 29, 2020 Daily nursing home, rest home, assisted living residence and EHS testing program

Mobile Testing Program Key Metrics

		Day before yesterday	Yesterday	Today (planned)
MA National Guard on-site testing of NH, RH, and ALRs	Daily facilities visited	16	10	10
	Total facilities visited to date	433	443	453
	Total unique facilities visited ¹	256	265	273
	Daily tests completed	1,331	1,260	1,513
	Total tests completed to date	19,700	20,960	22,473
EMS on-site testing at EHS facilities ¹	Daily facilities visited	40	53	
	Total facilities visited to date	822	875	
	Daily tests completed	770	926	
	Total tests completed to date	8,997	9,923	



Massachusetts Department of Public Health COVID-19 Dashboard – Wednesday, April 29, 2020 PPE Distribution by Recipient Type and Geography

	Cumulative PPE distribution as of April 29, 2020 at 9:00am	N95s/KN95s	N95s/KN95s KRAFT	Masks	Gowns	Gloves	Ventilators
PPE Distribution Summary – By Entity Type	Nursing home/Senior living	138,035	129,250	600,400	53,525	489,100	-
	Hospital	109,800	90,200	165,200	21,436	104,000	675
	Community health center	10,330	34,220	69,750	8,013	53,400	-
	Local Municipalities (e.g. Fire, Police, Public EMS)	39,843	82,791	282,141	119,532	1,060,650	-
	Public safety (30-day supply)	-	167,325	-	-	-	-
	EMS (Private)	7,520	22,000	18,300	1,668	34,000	-
	Local BOH	3,325	7,000	19,500	786	38,000	-
	State agency	30,456	13,920	166,258	31,265	1,371,080	-
	Other (e.g. home and pediatric care)	66,791	38,020	541,863	49,570	837,054	-
	Total distributions	406,100	584,726	1,863,412	285,795	3,987,284	675
PPE Distribution Summary – By Region	Southeastern Massachusetts	91,845	142,851	408,835	66,317	686,220	79
	Metro West	89,836	122,630	373,412	50,610	372,180	136
	Western Massachusetts	55,213	101,110	300,642	50,128	324,630	60
	Central Massachusetts	56,240	82,110	263,767	43,293	454,250	79
	Metro Boston	38,300	55,935	130,800	23,036	465,692	204
	Northeastern Massachusetts	47,250	66,470	226,198	22,974	335,932	117
	State agency	27,416	13,620	159,758	29,437	1,348,380	-
	Total distributions	406,100	584,726	1,863,412	285,795	3,987,284	675



Massachusetts Department of Public Health COVID-19 Dashboard – Wednesday, April 29, 2020 PPE Distribution by Recipient Type and Geography

WT OF PUBLIC IN			N95s/KN95s								N95s/KN95s				
Region	Entity	N95s/KN95s	- KRAFT	Masks	Gowns	Gloves	Ventilators	Region	Entity	N95s/KN95s	- KRAFT	Masks	Gowns	Gloves	Ventilators
Massachusetts	Nursing home/Senior living	138035	129250	600400	53525	489100	0		Nursing home/Senior living	22500	12040	91000	5229	78000	0
	Hospital	109800	90200	165200	21436	104000	675		Hospital	12960	10000	11600	1266	0	79
	Community health center	10330	34220	69750	8013	53400	0		Community health center	2020	6400	20100	1158	12000	0
	Local municilapities ¹	39843	82791	282141	119532	1060650	0		Local municilapities ¹	6610	27085	43184	26099	201350	0
	Public safety (30 day supply)	0	167325	0	0	0	0	Central	Public safety (30 day supply)	0	14450	0	0	0	0
	EMS (Private)	7520	22000	18300	1668	34000	0	Massachusetts	EMS (Private)	800	3000	1300	180	5000	0
	Local BOH	3325	7000	19500	786	38000	0		Local BOH	340	1000	3000	90	8000	0
	State agency	30456	13920	166258	31265	1371080	0		State agency	0	0	2300	0	0	400
	Other (e.g. home and pediatric care)	66791	38020	541863	49570	837054	0		Other (e.g. home and pediatric care)	11010	8135	91283	9271	149500	0
	Total	406100	584726	1863412	285795	3987284	675		Total	56240	82110	263767	43293	454250	79
	Nursing home/Senior living	34940	37640	128700	17612	169400	0		Nursing home/Senior living	9350	5200	46950	2766	25700	0
	Hospital	27040	23600	42400	7370	47000	79		Hospital	11350	20600	22300	2580	47000	204
	Community health center	1670	6200	7200	285	2400	0		Community health center	2640	7000	14700	3030	17000	0
	Local municilapities ¹	12100	21411	58005	25942	188320	0		Local municilapities ¹	5240	8680	17200	11150	259120	0
Southeastern Massachusetts	Public safety (30 day supply)	0	37800	0	0	0	0	Metro Boston	Public safety (30 day supply)	0	6455	0	0	0	0
massachusetts	EMS (Private)	1200	1600	2600	186	8000	0		EMS (Private)	0	5000	0	0	0	0
	Local BOH	320	0	2000	96	6000	0		Local BOH	720	3000	1000	300	6000	0
	State agency	720	0	1400	280	3800	0		State agency	1200	0	1000	108	16800	0
	Other (e.g. home and pediatric care)	13855	14600	166530	14546	261300	0		Other (e.g. home and pediatric care)	7800	0	27650	3102	94072	0
	Total	91845	142851	408835	66317	686220	79		Total	38300	55935	130800	23036	465692	204
	Nursing home/Senior living	32670	32200	129500	11680	84000	0	-	Nursing home/Senior living	19285	14600	91900	6766	64200	0
	Hospital	25720	18000	27400	4374	2000	136		Hospital	15970	8600	30800	1842	8000	117
	Community health center	1560	10020	14350	2154	6000	0		Community health center	1080	600	3300	396	5000	0
	Local municilapities ¹	3930	11440	63402	21388	120180	0		Local municilapities ¹	3605	4025	31208	9991	164800	0
Metro West	Public safety (30 day supply)	0	42785	0	0	0	0	Northeastern	Public safety (30 day supply)	0	32820	0	0	0	0
	EMS (Private)	2920	4600	4600	240	0	0	Massachusetts	EMS (Private)	520	1000	2900	120	5000	0
	Local BOH	1320	0	9500	0	6000	0		Local BOH	600	1000	2000	0	7000	0
	State agency	1120	300	1800	1390	1500	0		State agency	0	0	0	0	0	0
	Other (e.g. home and pediatric care)	20596	3285	122860	9384	152500	0		Other (e.g. home and pediatric care)	6190	3825	64090	3859	81932	0
	Total	89836	122630	373412	50610	372180	136		Total	47250	66470	226198	22974	335932	117
Western L Massachusetts E	Nursing home/Senior living	19290	27570	112350	9472	67800	0		Nursing home/Senior living	0	0	0	0	0	0
	Hospital	16760	9400	30700	4004	0	60	State agency	Hospital	0	0	0	0	0	0
	Community health center	1360	4000	10100	990	11000	0		Community health center	0	0	0	0	0	0
	Local municilapities ¹	8358	10150	69142	24962	126880	0		Local municilapities ¹	0	0	0	0	0	0
	Public safety (30 day supply)	0	33015	0	0	0	0		Public safety (30 day supply)	0	0	0	0	0	0
	EMS (Private)	2080	6800	6900	942	16000	0	clate agency	EMS (Private)	0	0	0	0	0	0
	Local BOH	25	2000	2000	300	5000	0		Local BOH	0	0	0	0	0	0
	State agency	0	0	0	50	200	0		State agency	27416	13620	159758	29437	1348380	0
	Other (e.g. home and pediatric care)	7340	8175	69450	9408	97750	0		Other (e.g. home and pediatric care)	0	0	0	0	0	0
	Total	55213	101110	300642	50128	324630	60		Total	27416	13620	159758	29437	1348380	0 0

Note: Total distributions include those from DPH and MEMA. Those state agencies which are not linked to specific geographies are tagged as state agencies