

Massachusetts Department of Public Health COVID-19 Dashboard - Monday, April 20, 2020 Table of Contents

Overview	Page 2
Daily and Cumulative Confirmed Cases	Page 3
Testing by Date	Page 4
Cases and Case Growth by County	
Prevalence by County	Page 6
Daily and Cumulative COVID-19 Hospitalizations	Page 7
Daily and Cumulative COVID-19 Hospitalizations Daily and Cumulative Deaths Cases and Case Rate by Age Group Hospitalizations & Hospitalization Rate by Age Group.	Page 8
Cases and Case Rate by Age Group	Page 9
Hospitalizations & Hospitalization Rate by Age Group	Page 10
Deaths and Death Rate by Age Group	Page 11
Deaths and Death Rate by County	
Deaths by Sex, Previous Hospitalization, & Underlying Conditions	
Cases, Hospitalizations, & Deaths by Race/Ethnicity	
Total Hospital Capacity by Region	Page 15
COVID Patient Census by Hospital	Page 16
Nursing Homes, Rest Homes, and Skilled Nursing Facilities with 2+ Known COVID Cases	Page 18
Daily Nursing Home, Rest Home, and Assisted Living Residence Testing Program	
PPE Distribution by Recipient Type and Geography	Page 23



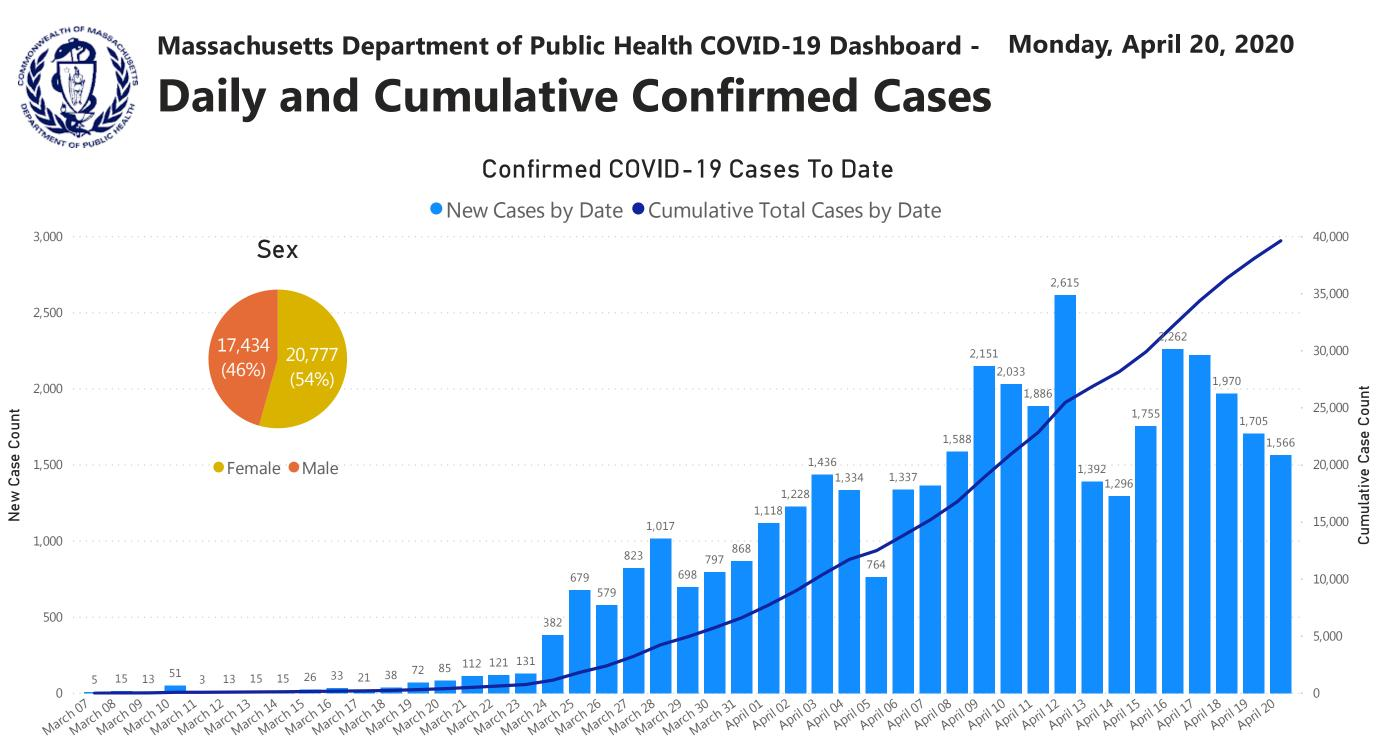
Massachusetts Department of Public Health COVID-19 Dashboard - Monday, April 20, 2020 Overview

This COVID-19 dashboard presents data in an easy to interpret way and enhances the information provided in the previous daily reports with trends and situational insights into the epidemic. While this dashboard includes the same information from the daily reports, it presents new visuals of data and displays trends over time.



Data Sources: COVID-19 Data provided by the Bureau of Infectious Disease and Laboratory Sciences, the Registry of Vital Records and Statistics, and MDPH survey of hospitals (hospital survey data are self-reported); Tables and Figures created by the Office of Population Health.

Note: all data are cumulative and current as of 10:00am on the date at the top of the page for all statistics except current hospitalizations/hospitalization trends, which are current as of 12:00pm.

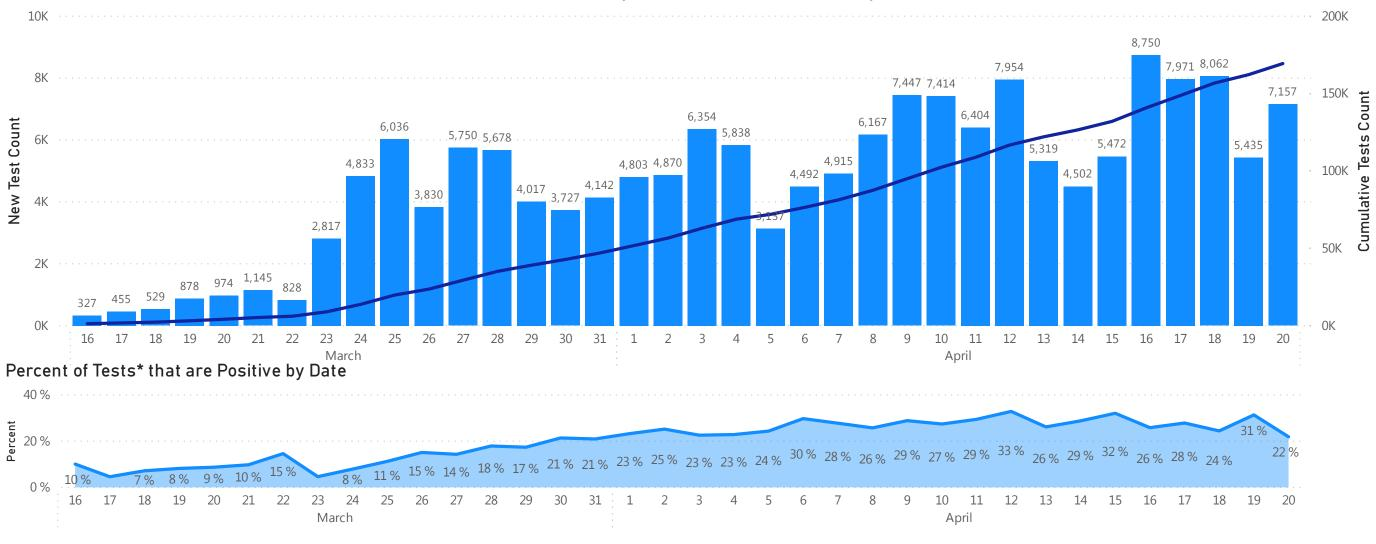


Data Sources: COVID-19 Data provided by the Bureau of Infectious Disease and Laboratory Sciences; Tables and Figures created by the Office of Population Health. Note: all data are cumulative and current as of 10:00am on the date at the top of the page

Massachusetts Department of Public Health COVID-19 Dashboard - Monday, April 20, 2020 **Testing by Date**

Number of Tests* Performed by Date

• New Tests Performed by Date • Cumulative Tests Performed by Date

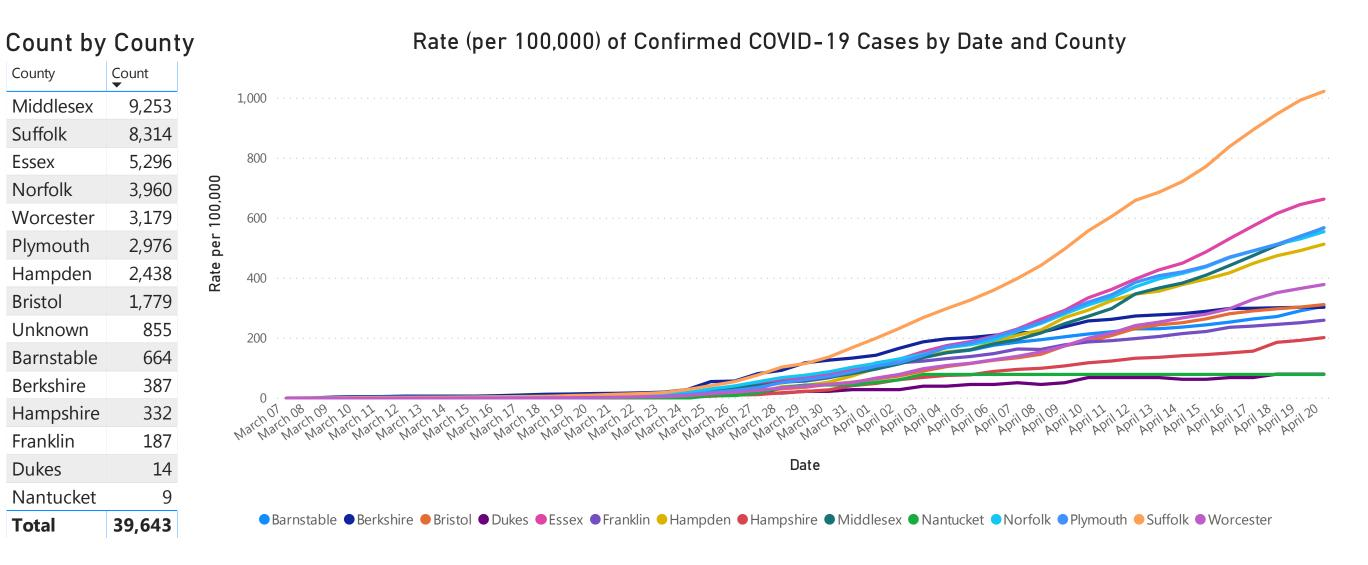


Data Sources: COVID-19 Data provided by the Bureau of Infectious Disease and Laboratory Sciences; Tables and Figures created by the Office of Population Health. Note: all data are cumulative and current as of 10:00am on the date at the top of the page; *The on-site mobile testing (nursing homes, assisted living residence, etc.)program launched as a pilot on 3/31, increasing daily capacity throughout the first week of April, and began testing at full facilities on April 9th.



Massachusetts Department of Public Health COVID-19 Dashboard - Monday, April 20, 2020

Cases and Case Growth by County



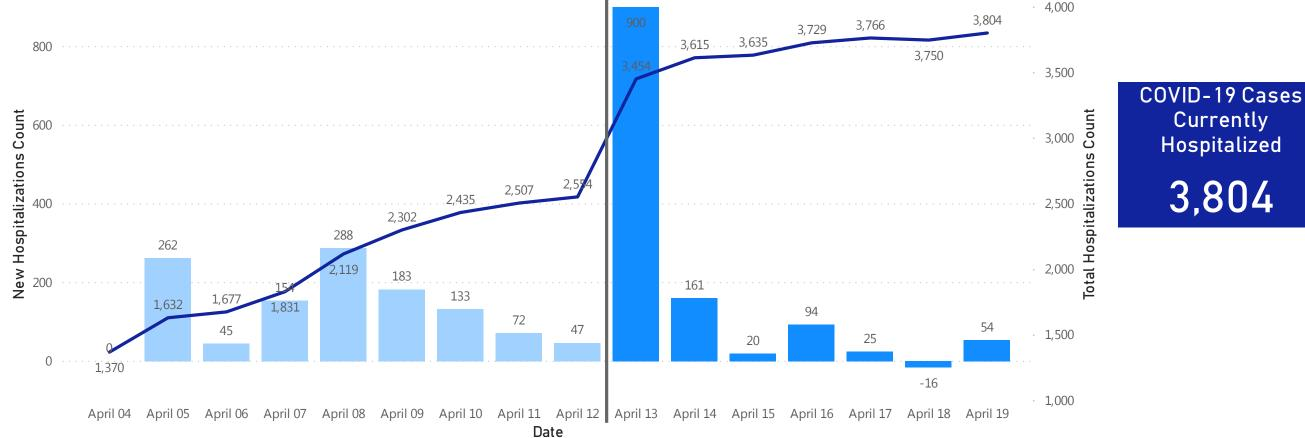
Data Sources: COVID-19 Data provided by the Bureau of Infectious Disease and Laboratory Sciences; County Population Estimates 2011-2018: Small Area Population Estimates 2011-2020, version 2018, Massachusetts Department of Public Health, Bureau of Environmental Health; Tables and Figures created by the Office of Population Health. Note: all data are cumulative and current as of 10:00am on the date at the top of the page



Massachusetts Department of Public Health COVID-19 Dashboard - Monday, April 20, 2020 Daily and Cumulative COVID-19 Hospitalizations

Patients Reported as Hospitalized* with COVID-19 by Date

New Hospitalizations by Date



Data Sources: COVID-19 Data provided by the Bureau of Infectious Disease and Laboratory Sciences and MDPH survey of hospitals (hospital survey data are self-reported); Tables and Figures created by the Office of Population Health.

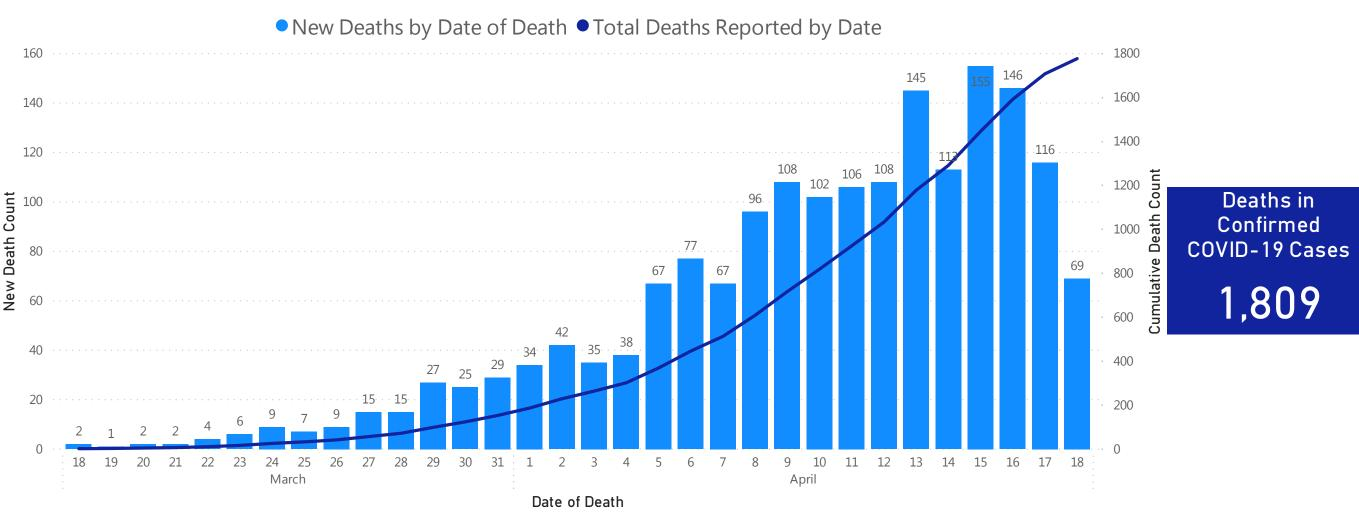
Notes: data are current as of 12:00pm on the date at the top of the page; *prior to 4/13 only confirmed cases were included in the hospitalization count data (light blue bars); starting 4/13 both confirmed and suspected cases are included (dark blue bars)



Massachusetts Department of Public Health COVID-19 Dashboard - Monday, April 20, 2020

Daily and Cumulative Deaths

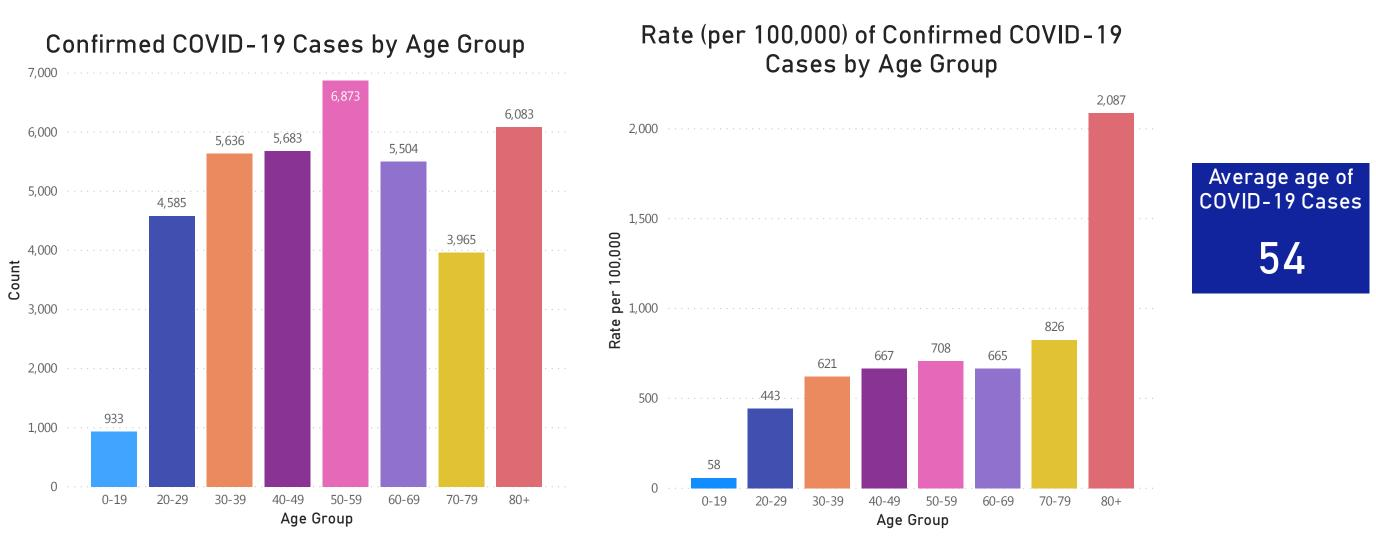
Deaths* in Confirmed COVID-19 Cases by Date of Death



Data Sources: COVID-19 Data provided by the Bureau of Infectious Disease and Laboratory Sciences and the Registry of Vital Records and Statistics; Tables and Figures created by the Office of Population Health Note: all data are cumulative and current as of 10:00am on the date at the top of the page; *Counts on the trend chart do not match total number of deaths reported, as there is a several day lag in reporting by date of death.



Massachusetts Department of Public Health COVID-19 Dashboard - Monday, April 20, 2020 Cases and Case Rate by Age Group



Data Sources: COVID-19 Data provided by the Bureau of Infectious Disease and Laboratory Sciences, Population Estimates 2011-2018: Small Area Population Estimates 2011-2020, version 2018; Tables and Figures created by the Office of Population Health.

Note: all data are cumulative and current as of 10:00am on the date at the top of the page



Massachusetts Department of Public Health COVID-19 Dashboard - Monday, April 20, 2020 Hospitalizations & Hospitalization Rate by Age Group

Rate (per 100,000) of Confirmed COVID-19 Cases

Reported as Hospitalized* by Age Group

Confirmed COVID-19 Cases Reported as Hospitalized* by Age Group

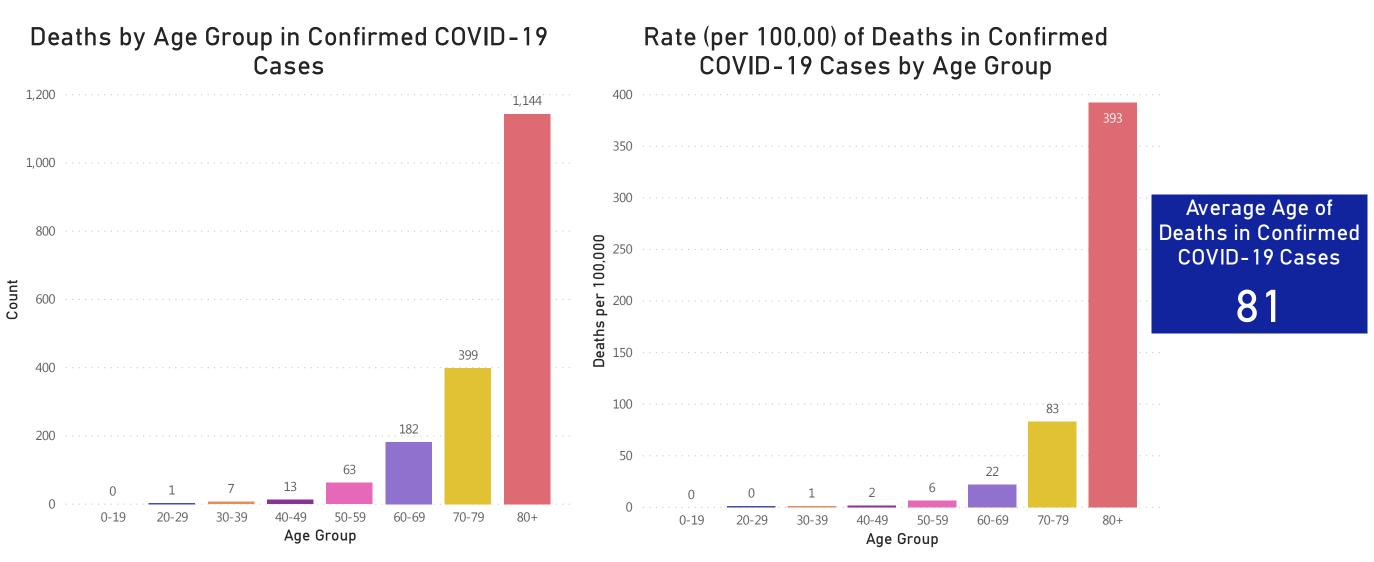
1200 1135 389 1000 100,000 836 Average Age of **Cases Reported** 719 as Hospitalized* Count 600 532 68 spitali 281 τ₁₀₀ 200 90 0 - 1920-29 30-39 40-49 50-59 60-69 70-79 80+ 0-19 20-29 30-39 40-49 50-59 60-69 70-79 80 +Age Group Age Group

Data Sources: COVID-19 Data provided by the Bureau of Infectious Disease and Laboratory Sciences; Population Estimates 2011-2018: Small Area Population Estimates 2011-2020, version 2018; ; Tables and Figures created by the Office of Population Health.

Notes: all data are cumulative and current as of 10:00am on the date at the top of the page; *Hospitalization refers to status at any point in time, not necessarily the current status of the patient, demographic data on hospitalized patients collected retrospectively; analysis does not include all hospitalized patients and may not add up to data totals from hospital surveys



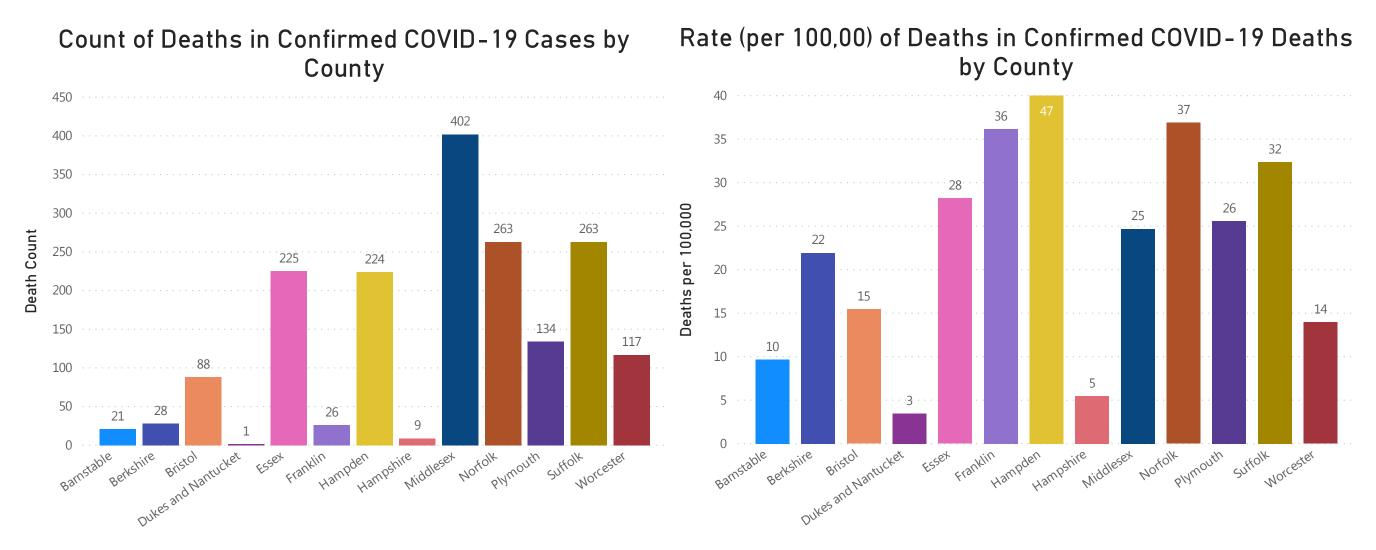
Massachusetts Department of Public Health COVID-19 Dashboard - Monday, April 20, 2020 Deaths and Death Rate by Age Group



Data Sources: COVID-19 Data provided by the Bureau of Infectious Disease and Laboratory Sciences and the Registry of Vital Records and Statistics; Population Estimates 2011-2018: Small Area Population Estimates 2011-2020, version 2018; Tables and Figures created by the Office of Population Health. Note: all data are cumulative and current as of 10:00am on the date at the top of the page



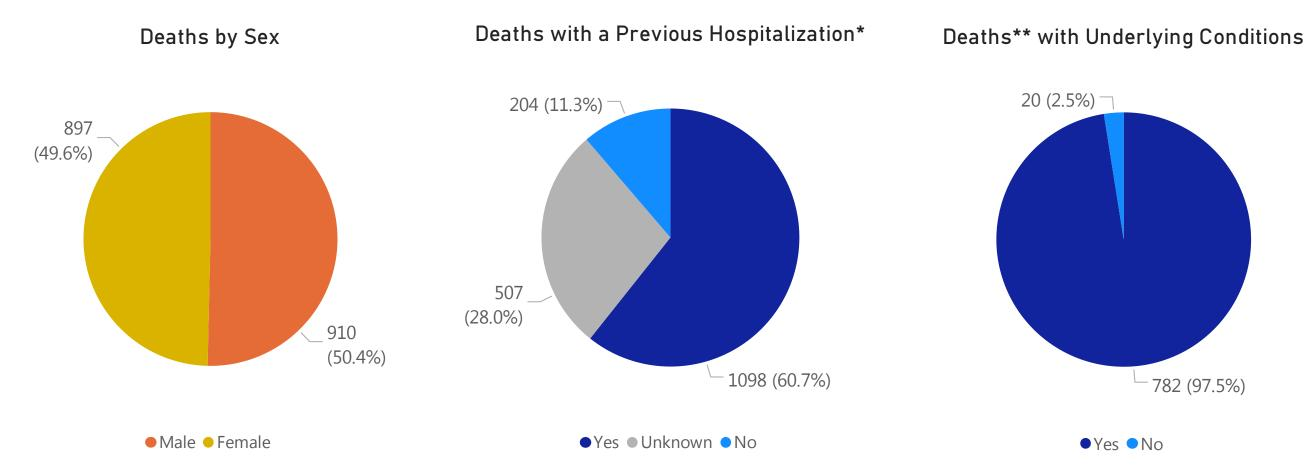
Massachusetts Department of Public Health COVID-19 Dashboard - Monday, April 20, 2020 Deaths and Death Rate by County



Data Sources: COVID-19 Data provided by the Bureau of Infectious Disease and Laboratory Sciences; County Population Estimates 2011-2018: Small Area Population Estimates 2011-2020, version 2018, Massachusetts Department of Public Health, Bureau of Environmental Health; Tables and Figures created by the Office of Population Health. Note: all data are cumulative and current as of 10:00am on the date at the top of the page



Massachusetts Department of Public Health COVID-19 Dashboard - Monday, April 20, 2020 Deaths by Sex, Previous Hospitalization, & Underlying Conditions



Data Sources: COVID-19 Data provided by the Bureau of Infectious Disease and Laboratory Sciences and the Registry of Vital Records and Statistics; Demographic data on hospitalized patients collected retrospectively; analysis does not include all hospitalized patients and may not add up to data totals from hospital survey; Tables and Figures created by the Office of Population Health. Note: all data are cumulative and current as of 10:00am on the date at the top of the page; *Hospitalized at any point in time, not necessarily the current status; **Only includes data from deaths following completed investigation, figures are updates as additional investigations are completed ¹²



Massachusetts Department of Public Health COVID-19 Dashboard - Monday, April 20, 2020 Cases, Hospitalizations, & Deaths by Race/Ethnicity

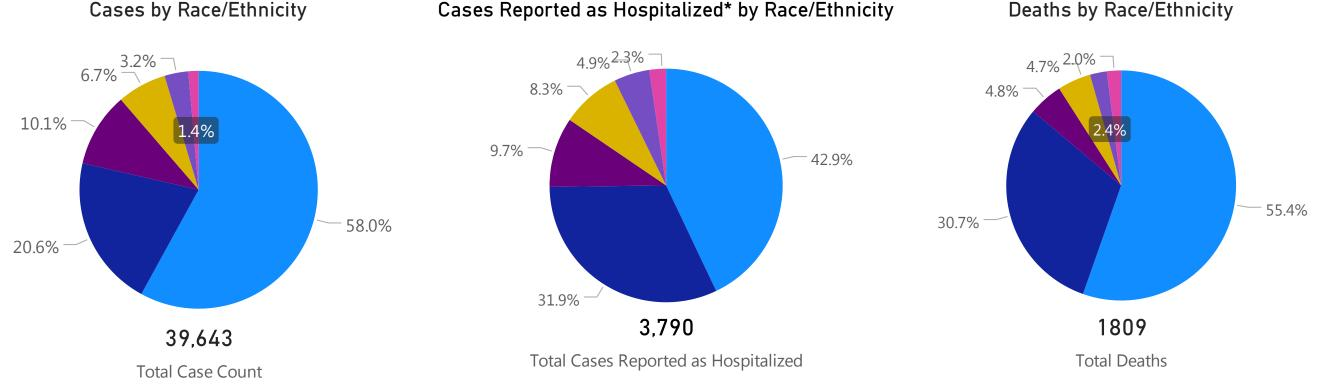
The following caveats apply to these data:

1. Information on race and ethnicity is collected and reported by laboratories, healthcare providers and local boards of health and may or may not reflect self-report by the individual case.

2. If no information is provided by any reporter on a case's race or ethnicity, DPH classifies it as missing.

3. A classification of unknown indicates the reporter did not know the race and ethnicity of the individual, the individual refused to provide information, or that the originating system does not capture the information. 4. Other indicates multiple races or that the originating system does not capture the information.

Note: COVID-19 testing is currently conducted by dozens of private labs, hospitals, and other partners and the Department of Public Health is working with these organizations and to improve data reporting by race and ethnicity, to better understand where, and on whom, the burden of illness is falling so the Commonwealth can respond more effectively. On 4/8, the Commissioner of Public Health issued an Order related to collecting complete demographic information for all confirmed and suspected COVID-19 patients.



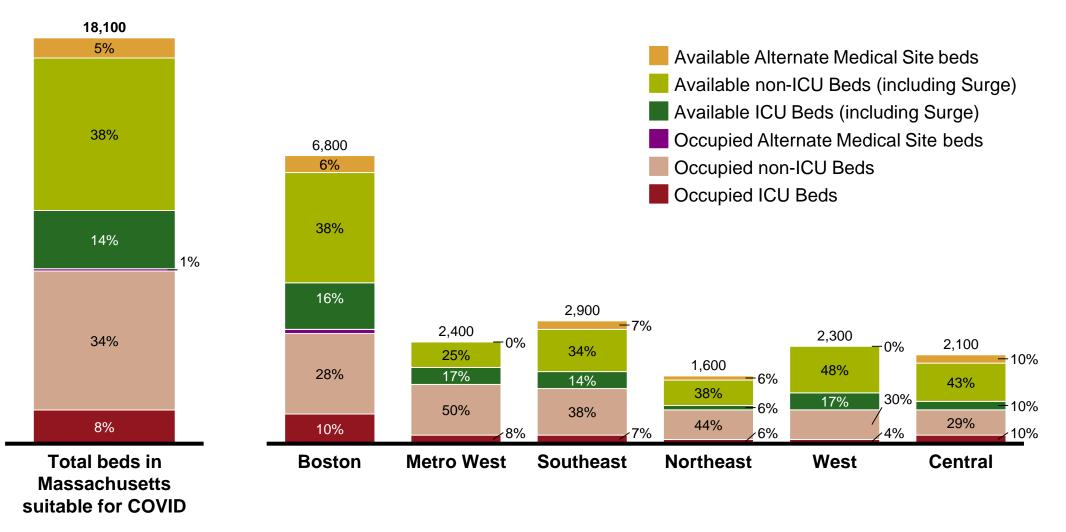
Hispanic
Non-Hispanic Asian
Non-Hispanic Black/African American
Non-Hispanic Other
Non-Hispanic White
Unknown/Missing

Data Sources: COVID-19 Data provided by the Bureau of Infectious Disease and Laboratory Sciences and the Registry of Vital Records and Statistics; Demographic data on hospitalized patients collected retrospectively; analysis does not include all hospitalized patients and may not add up to data totals from hospital survey; Tables and Figures created by the Office of Population Health.

Note: all data are cumulative and current as of 10:00am on the date at the top of the page; *Hospitalization refers to status at any point in time, not necessarily the current status of the patient/demographic data on hospitalized patients collected retrospectively; analysis does not include all hospitalized patients and may not add up to data totals from hospital surveys



Massachusetts Department of Public Health COVID-19 Dashboard – Monday, April 20, 2020 Total Hospital Capacity by Region



Occupancy/ availability as reported by hospitals to DPH.

Represent EOHHS Regions Note that total bed estimates may change day-to-day due to hospitals updating surge planning. This data includes 5,100 ¹⁴ unstaffed surge beds.



Massachusetts Department of Public Health COVID-19 Dashboard – Monday, April 20, 2020 COVID Patient Census by Hospital (1/2)

Hospital Name and zip code confirmed (including ICU) ICU - suspected and confirmed vadison Gilbert Hospital Nama Jaques Hospital Essex - 01930 0 Anna Jaques Hospital Essex - 01950 6 Anna Jaques Hospital Worcester - 01331 0 Baystate Mole Canter Franklin - 0109 130 19 Baystate Mole Hospital Hampden - 01085 5 0 Barskhire Medical Center Berkshire - 01201 23 7 Seth Israel Deaconess Hospital - Nintolk - 02186 64 11 Seth Israel Deaconess Hospital - Nintolk - 02186 64 11 Seth Israel Deaconess Hospital - Needham Notfolk - 0215 222 80 Beth Israel Deaconess Medical Center Suffolk - 0215 222 80 Severity Hospital Essex - 01915 81 10 Soston Childrins Hospital Suffolk - 02130 67 9 Safgham and Womens - Faulkner Suffolk - 02130 67 9 Safgham and Womens - Faulkner Suffolk - 02116 199 84 Srockton Hospital			Hospitalized Total COVID	
Addison Gilbert Hospital Essex - 01930 0 0 Anna Jaques Hospital Essex - 01950 6 3 Michol Memorial Hospital Worcester - 01331 0 0 Jaystate Medical Center Franklin - 01301 5 1 Jaystate Medical Center Hampden - 01085 5 0 Jaystate Noble Hospital Hampden - 01085 5 0 Jaystate Noble Hospital Hampden - 01085 5 0 Jeth Israel Deaconess Hospital - Milton Norfolk - 02492 35 4 Jeth Israel Deaconess Hospital - Nerdolk - 02492 35 4 3 Jeth Israel Deaconess Hospital Plymouth - 02300 44 3 Jeth Israel Deaconess Medical Center Suffolk - 02115 222 80 Jeverly Hospital Essex - 01915 81 10 Joston Medical Center Suffolk - 02118 248 64 Jrigham and Womens - Faulkner Suffolk - 02130 67 9 Jarge Cod Hospital Barrstable - 02601 25 5 Jarmer		Hospital county	patients - suspected and	Hospitalized COVID Patients in
Anna Jaques Hospital Essex - 01950 6 3 Athol Memorial Hospital Worcester - 01331 0 0 Baystate Franklin Medical Center Franklin - 01301 5 1 Baystate Franklin Medical Center Hampden - 01199 130 19 Baystate Franklin Medical Center Berkshire Medical Center Strifter - 01201 23 7 Steh Israel Deaconess Hospital - Nilymouth Norfolk - 02186 64 11 10 Steh Israel Deaconess Medical Center Suffolk - 02215 222 80 24 Steh Israel Deaconess Medical Center Suffolk - 02118 248 64 3 Soston Childres Hospital Suffolk - 02130 67 9 3 Striftek - 02130 67 9 3 24 Zambridge Hospital Middlesex - 02139 101 20 2a Sapter Mospital Bernstable - 02601 25 5 <	Hospital Name	and zip code	confirmed (including ICU)	ICU - suspected and confirmed
Athol Memorial Hospital Worcester - 01331 0 0 Jaystate Franklin Medical Center Franklin 01301 5 1 Jaystate Mobie Hospital Hampden - 01199 130 19 Jaystate Mobie Hospital Hampden - 01199 130 19 Jaystate Mobie Hospital Hampden - 01085 5 0 Jerkshire Medical Center Berkshire - 01201 23 7 Jestel Medical Center Berkshire - 01201 23 7 Jester Medical Center Berkshire - 01201 23 7 Jester Medical Center Berkshire - 01201 23 7 Jester Medical Center Norfolk - 02492 35 4 Jester Medical Center Suffolk - 0215 222 80 Jester Medical Center Suffolk - 02115 81 10 Joston Medical Center Suffolk - 02130 67 9 Jargham and Womens - Faulkner Suffolk - 02130 67 9 Jargham and Womens - Faulkner Suffolk - 02130 67 9 Jarbridge Hospital	Addison Gilbert Hospital	Essex - 01930	0	0
Baystate Franklin Medical Center Franklin - 01301 5 1 Baystate Medical Center Hampden - 01199 130 19 Baystate Medical Center Hampden - 01085 5 0 Berkshire Medical Center Berkshire - 01201 23 7 Berk Israel Deaconess Hospital - Nilton Norfolk - 02186 64 11 Beth Israel Deaconess Hospital - Nimouth - 02492 35 4 Beth Israel Deaconess Medical Center Suffolk - 02155 222 80 Beverly Hospital Essex - 01915 81 10 3 Soston Childrens Hospital Suffolk - 02118 248 64 Brighar and Womens - Faulkner Suffolk - 02130 67 9 Strighar and Womens - Faulkner Suffolk - 02130 67 9 Strighar and Womens Hospital Burfolk - 02130 67 9 Strighar and Womens Hospital Middlesex - 02302 98 24 Cambridge Hospital Middlesex - 02139 101 20 Dare Cod Hospital Barnstable - 02601 25 5	Anna Jaques Hospital	Essex - 01950	6	3
Saystate Medical Center Hampden - 01199 130 19 Saystate Noble Hospital Hampden - 01085 5 0 Serkshire Medical Center Berkshire - 01201 23 7 Seth Israel Deaconess Hospital - Milton Norfolk - 02186 64 11 Seth Israel Deaconess Hospital - Needham Norfolk - 02492 35 4 Seth Israel Deaconess Hospital - Plymouth 02360 44 3 Seth Israel Deaconess Hospital - Plymouth 02360 44 3 Beth Israel Deaconess Hospital Suffolk - 0215 222 80 Beverly Hospital Essex - 01915 81 10 Soston Medical Center Suffolk - 02118 248 64 Singham and Womens - Faulkner Suffolk - 02130 67 9 Strigham and Womens Hospital Suffolk - 02130 67 9 Strigham and Womens Hospital Suffolk - 02140 67 9 Strigham and Womens Hospital Suffolk - 02130 67 9 Strigham and Womens Hospital Suffolk - 02140 10 0	Athol Memorial Hospital	Worcester - 01331	0	0
Baystate Noble Hospital Hampden - 01085 5 0 Berkshire Medical Center Berkshire - 01201 23 7 Berkshire Medical Center Berkshire - 01201 23 7 Beth Israel Deaconess Hospital - Nitton Norfolk - 02186 64 11 Beth Israel Deaconess Hospital - Plymouth Plymouth - 02360 44 3 Beth Israel Deaconess Mospital - Plymouth Plymouth - 02360 44 3 Beth Israel Deaconess Mospital - Needham Norfolk - 0215 222 80 Beverly Hospital Essex - 01915 81 10 Soston Childrens Hospital Suffolk - 02130 67 9 Brigham and Womens - Faulkner Suffolk - 02130 67 9 Brigham and Womens Hospital Suffolk - 02130 67 9 Brigham and Womens Hospital Buffolk - 02130 67 9 Sarbidge Hospital Buffolk - 02130 67 9 Sarbidge Hospital Buffolk - 02130 101 20 Cape Cod Hospital Barnstable - 02601 25 5	Baystate Franklin Medical Center	Franklin - 01301	5	1
Berkshire Medical Center Berkshire - 01201 23 7 Beth Israel Deaconess Hospital - Milton Norfolk - 02186 64 11 Beth Israel Deaconess Hospital - Needham Norfolk - 02492 35 4 Beth Israel Deaconess Hospital - Needham Norfolk - 02360 44 3 Beth Israel Deaconess Medical Center Suffolk - 0215 222 80 Beverly Hospital Essex - 01915 9 4 Soston Childrens Hospital Suffolk - 0215 9 4 Boston Medical Center Suffolk - 0218 248 64 Soston Childrens Hospital Suffolk - 0215 199 84 Brockton Hospital Purpouth - 02302 98 24 Cambridge Hospital Middlesex - 02139 101 20 Sarek Hospital Middlesex - 02139 101 20 Camery Hospital Suffolk - 0214 70 16 Cambridge Hospital Barnstable - 02601 25 5 Camery Hospital Barnstable - 02601 2 5 Camery Ho	Baystate Medical Center	Hampden - 01199	130	19
Beth Israel Deaconess Hospital - Milton Norfolk - 02186 64 11 Beth Israel Deaconess Hospital - Plymouth Plymouth - 02360 44 3 Beth Israel Deaconess Hospital - Plymouth Plymouth - 02360 44 3 Beth Israel Deaconess Medical Center Suffolk - 02215 222 80 Beverly Hospital Essex - 01915 81 10 Boston Childrens Hospital Suffolk - 02115 9 4 Boston Medical Center Suffolk - 02130 67 9 Brigham and Womens - Faulkner Suffolk - 02115 199 84 Brockon Hospital Plymouth - 02302 98 24 Cambridge Hospital Barnstable - 02601 25 5 Carney Hospital Burtstable - 02601 25 5 Carney Hospital Worcester - 01510 0 0 Cold Dickinson Hospital Hampshire - 01060 12 5 Carney Hospital Barnstable - 02540 16 5 Cold Dickinson Hospital Barnstable - 02540 16 5	Baystate Noble Hospital	Hampden - 01085	5	0
Beth Israel Deaconess Hospital - Needham Norfolk - 02492 35 4 Beth Israel Deaconess Hospital - Plymouth Plymouth - 02360 44 3 Beth Israel Deaconess Medical Center Suffolk - 02215 222 80 Beverly Hospital Essex - 01915 81 10 Boston Childrens Hospital Suffolk - 02115 9 4 Boston Medical Center Suffolk - 02116 248 64 Brigham and Womens - Faulkner Suffolk - 02115 199 84 Brigham and Womens Hospital Suffolk - 02115 199 84 Brockton Hospital Plymouth - 02302 98 24 Cambridge Hospital Middlesex - 02139 101 20 Cape Cod Hospital Barnstable - 02601 25 5 Carmey Hospital Suffolk - 02124 70 16 Clinton Hospital Worcester - 01500 0 0 Cole Dickinson Hospital Hampshire - 01060 12 5 Earnery Hospital Barnstable - 02540 16 5 Good Sam	Berkshire Medical Center	Berkshire - 01201	23	7
Beth Israel Deaconess Hospital - Plymouth Plymouth 0.02360 44 3 Beth Israel Deaconess Medical Center Suffolk - 02215 222 80 Beverly Hospital Essex - 01915 81 10 Booton Childrens Hospital Suffolk - 02115 9 4 Boston Medical Center Suffolk - 02118 248 64 Brigham and Womens - Faulkner Suffolk - 02115 199 84 Brockton Hospital Suffolk - 02130 67 9 Brockton Hospital Plymouth - 02302 98 24 Cambridge Hospital Middlesex - 02139 101 20 Cape Cod Hospital Barnstable - 02601 25 5 Carpe Cod Hospital Suffolk - 02124 70 16 Clinton Hospital Worcester - 01510 0 0 0 Coley Dickinson Hospital Hampshire - 01230 2 0 2 Emerson Hospital Barnstable - 02540 16 5 5 Cooley Dickinson Hospital Barnstable - 02540 16	Beth Israel Deaconess Hospital - Milton	Norfolk - 02186	64	11
Beth Israel Deaconess Medical Center Sutfolk - 02215 222 80 Beverly Hospital Essex - 01915 81 10 Boston Childrens Hospital Sutfolk - 02115 9 4 Boston Medical Center Sutfolk - 02118 248 64 Brigham and Womens - Faulkner Sutfolk - 02130 67 9 Brigham and Womens - Foulkner Sutfolk - 02130 67 9 Brigham and Womens - Foulkner Sutfolk - 02130 67 9 Brigham and Womens - Foulkner Sutfolk - 02130 67 9 Brigham and Womens - Foulkner Sutfolk - 02130 67 9 Strigham and Womens - Foulkner Sutfolk - 02130 67 9 Strigham and Womens - Foulkner Sutfolk - 02130 24 24 Cambridge Hospital Barnstable - 02601 25 5 5 Carney Hospital Sutfolk - 02124 70 16 5 Coley Dickinson Hospital Hampshire - 01600 12 5 5 Feariview Hospital Berkshire - 01230	Beth Israel Deaconess Hospital - Needham	Norfolk - 02492	35	4
Beverly Hospital Essex - 01915 81 10 Boston Childrens Hospital Suffolk - 02115 9 4 Boston Medical Center Suffolk - 02118 248 64 Brigham and Womens - Faulkner Suffolk - 02115 199 84 Brigham and Womens - Faulkner Suffolk - 02115 199 84 Brockton Hospital Suffolk - 02120 98 24 Cambridge Hospital Middlesex - 02139 101 20 Cambridge Hospital Barnstable - 02601 25 5 Carney Hospital Suffolk - 02124 70 16 Clinton Hospital Worcester - 01500 0 0 Cooley Dickinson Hospital Hampshire - 01060 12 5 Emerson Hospital Barnstable - 02540 16 5 Sood Samaritan Medical Center Plymouth - 02301 107 7 Harrington Hospital Barnstable - 01550 10 2 4 Sood Samaritan Medical Center Plymouth - 02301 107 7 1 He	Beth Israel Deaconess Hospital - Plymouth	Plymouth - 02360	44	3
Boston Childrens Hospital Suffolk - 02115 9 4 Boston Medical Center Suffolk - 02118 248 64 Brigham and Womens - Faulkner Suffolk - 02130 67 9 Brigham and Womens - Faulkner Suffolk - 02115 199 84 Brockton Hospital Plymouth - 02302 98 24 Cambridge Hospital Barnstable - 02601 25 5 Carney Hospital Suffolk - 02124 70 16 Clinton Hospital Worcester - 01510 0 0 Cooley Dickinson Hospital Hampshire - 01060 12 5 Emerson Hospital Barnstable - 02540 16 5 Sood Samaritan Medical Center Plymouth - 02301 2 0 almouth Hospital Barnstable - 02540 16 5 Sood Samaritan Medical Center Plymouth - 02301 107 7 Harrington Hospital Barnstable - 02540 16 5 Good Samaritan Medical Center Plymouth - 02301 107 7 Harrington Hospital	Beth Israel Deaconess Medical Center	Suffolk - 02215	222	80
Boston Medical Center Suffolk - 02118 248 64 Brigham and Womens - Faulkner Suffolk - 02130 67 9 Brigham and Womens Hospital Suffolk - 02115 199 84 Brockton Hospital Plymouth - 02302 98 24 Cambridge Hospital Middlesex - 02139 101 20 Cape Cod Hospital Barnstable - 02601 25 5 Carney Hospital Suffolk - 02124 70 16 Clinton Hospital Worcester - 01510 0 0 Cooley Dickinson Hospital Hampshire - 01060 12 5 Emerson Hospital Berkshire - 01230 2 0 almouth Hospital Barnstable - 02540 16 5 Good Samaritan Medical Center Plymouth - 02301 107 7 Harrington Hospital Worcester - 01550 10 2 Good Samaritan Medical Center Plymouth - 02301 107 7 Harrington Hospital Worcester - 01453 22 6 Heywood Hospital Worcester -	Beverly Hospital	Essex - 01915	81	10
Brigham and Womens - Faulkner Suffolk - 02130 67 9 Brigham and Womens Hospital Suffolk - 02115 199 84 Brockton Hospital Plymouth - 02302 98 24 Cambridge Hospital Middlesex - 02139 101 20 Care Cod Hospital Barnstable - 02601 25 5 Carney Hospital Suffolk - 02124 70 16 Clinton Hospital Worcester- 01510 0 0 Coley Dickinson Hospital Hampshire - 01060 12 5 Emerson Hospital Middlesex - 01742 22 4 Fairview Hospital Berkshire - 01230 2 0 Falmouth Hospital Barnstable - 02540 16 5 Good Samaritan Medical Center Plymouth - 02301 107 7 Harington Hospital Worcester - 01550 10 2 Health Alliance -Leominster Worcester - 01453 22 6 Heywood Hospital Worcester - 01440 16 4 Holy Family Hospital Essex - 01844	Boston Childrens Hospital	Suffolk - 02115	9	4
Arigham and Womens Hospital Suffolk - 02115 199 84 Brockton Hospital Plymouth - 02302 98 24 Cambridge Hospital Middlesex - 02139 101 20 Cape Cod Hospital Barnstable - 02601 25 5 Carney Hospital Suffolk - 02124 70 16 Clinton Hospital Worcester - 01510 0 0 Cooley Dickinson Hospital Hampshire - 01060 12 5 Emerson Hospital Middlesex - 01742 22 4 Fairow Hospital Berkshire - 01230 2 0 Sodo Samaritan Medical Center Plymouth - 02301 107 7 Harrington Hospital Worcester - 01550 10 2 Good Samaritan Medical Center Plymouth - 02301 107 7 Harrington Hospital Worcester - 01453 22 6 Heywood Hospital Worcester - 01453 22 6 Heywood Hospital Worcester - 01440 16 4 Holy Family Hospital Essex - 01844	Boston Medical Center	Suffolk - 02118	248	64
Brockton HospitalPlymouth - 023029824Cambridge HospitalMiddlesex - 0213910120Cape Cod HospitalBarnstable - 02601255Carney HospitalSuffolk - 021247016Clinton HospitalWorcester- 0151000Cooley Dickinson HospitalHampshire - 01060125Emerson HospitalMiddlesex - 01742224Fairview HospitalBerkshire - 0123020Sood Samaritan Medical CenterPlymouth - 023011077Harrington HospitalWorcester - 01453226Heywood HospitalWorcester - 01440164Holy Family HospitalEssex - 018448319Holy Kamily HospitalHampden - 01040364	Brigham and Womens - Faulkner	Suffolk - 02130	67	9
Brockton HospitalPlymouth - 023029824Cambridge HospitalMiddlesex - 0213910120Cape Cod HospitalBarnstable - 02601255Carney HospitalSuffolk - 021247016Clinton HospitalWorcester-0151000Cooley Dickinson HospitalHampshire - 01060125Emerson HospitalMiddlesex - 01742224Fairview HospitalBerkshire - 0123020Good Samaritan Medical CenterPlymouth - 023011077Harrington HospitalWorcester - 01453226Heywood HospitalWorcester - 01440164Holy Family HospitalEssex - 018448319Holyoke HospitalHampden - 01040364	Brigham and Womens Hospital	Suffolk - 02115	199	84
Cambridge Hospital Middlesex - 02139 101 20 Cape Cod Hospital Barnstable - 02601 25 5 Carney Hospital Suffolk - 02124 70 16 Clinton Hospital Worcester - 01510 0 0 Cooley Dickinson Hospital Hampshire - 01060 12 5 Emerson Hospital Middlesex - 01742 22 4 Fairview Hospital Berkshire - 01230 2 0 Falmouth Hospital Barnstable - 02540 16 5 Good Samaritan Medical Center Plymouth - 02301 107 7 Harrington Hospital Worcester - 01550 10 2 Health Alliance-Leominster Worcester - 01453 22 6 Heywood Hospital Worcester - 01440 16 4 Holy Family Hospital Essex - 01844 83 19 Holyoke Hospital Hampden - 01040 36 4	Brockton Hospital	Plymouth - 02302	98	24
Cape Cod Hospital Barnstable - 02601 25 5 Carney Hospital Suffolk - 02124 70 16 Clinton Hospital Worcester - 01510 0 0 Cooley Dickinson Hospital Hampshire - 01060 12 5 Emerson Hospital Middlesex - 01742 22 4 Fairview Hospital Berkshire - 01230 2 0 Fairview Hospital Barnstable - 02540 16 5 Good Samaritan Medical Center Plymouth - 02301 107 7 Harrington Hospital Worcester - 01550 10 2 Health Alliance-Leominster Worcester - 01453 22 6 Hoyvood Hospital Essex - 01844 83 19 Holyke Hospital Hampden - 01040 36 4	Cambridge Hospital	Middlesex - 02139	101	20
Clinton HospitalWorcester-015100Cooley Dickinson HospitalHampshire - 0106012Cooley Dickinson HospitalHampshire - 0106012Emerson HospitalMiddlesex - 0174222Fairview HospitalBerkshire - 012302Fainouth HospitalBarnstable - 0254016Sood Samaritan Medical CenterPlymouth - 02301107Plymouth - 023011077Harrington HospitalWorcester - 0155010Health Alliance-LeominsterWorcester - 0145322Holy Family HospitalEssex - 018448319Holyoke HospitalHampden - 01040364Lahey Hospital BurlingtonMiddlesex - 0180515151	Cape Cod Hospital	Barnstable - 02601	25	5
Clinton HospitalWorcester-0151000Cooley Dickinson HospitalHampshire - 01060125Emerson HospitalMiddlesex - 01742224Fairview HospitalBerkshire - 0123020Falmouth HospitalBarnstable - 02540165Good Samaritan Medical CenterPlymouth - 023011077Harrington HospitalWorcester - 01550102Health Alliance-LeominsterWorcester - 01453226Hoyod HospitalWorcester - 01440164Holy Family HospitalEssex - 018448319Holyoke Hospital BurlingtonMiddlesex - 0180515151	Carney Hospital	Suffolk - 02124	70	16
Emerson HospitalMiddlesex - 01742224Fairview HospitalBerkshire - 0123020Falmouth HospitalBarnstable - 02540165Good Samaritan Medical CenterPlymouth - 023011077Harrington HospitalWorcester - 01550102Health Alliance-LeominsterWorcester - 01453226Heywood HospitalWorcester - 01440164Holy Family HospitalEssex - 018448319Holyoke HospitalHampden - 01040364Lahey Hospital BurlingtonMiddlesex - 0180515151	Clinton Hospital	Worcester-01510	0	0
Fairview HospitalBerkshire - 0123020Falmouth HospitalBarnstable - 02540165Good Samaritan Medical CenterPlymouth - 023011077Harrington HospitalWorcester - 01550102Health Alliance-LeominsterWorcester - 01453226Heywood HospitalWorcester - 01440164Holy Family HospitalEssex - 018448319Holyoke HospitalHampden - 01040364Lahey Hospital BurlingtonMiddlesex - 0180515151	Cooley Dickinson Hospital	Hampshire - 01060	12	5
Falmouth HospitalBarnstable - 02540165Good Samaritan Medical CenterPlymouth - 023011077Harrington HospitalWorcester - 01550102Health Alliance-LeominsterWorcester - 01453226Heywood HospitalWorcester - 01440164Holy Family HospitalEssex - 018448319Holyoke HospitalHampden - 01040364Lahey Hospital BurlingtonMiddlesex - 0180515151	Emerson Hospital	Middlesex - 01742	22	4
Good Samaritan Medical CenterPlymouth - 023011077Harrington HospitalWorcester - 01550102Health Alliance-LeominsterWorcester - 01453226Heywood HospitalWorcester - 01440164Holy Family HospitalEssex - 018448319Holyoke HospitalHampden - 01040364Lahey Hospital BurlingtonMiddlesex - 0180515151	Fairview Hospital	Berkshire - 01230	2	0
Good Samaritan Medical CenterPlymouth - 023011077Harrington HospitalWorcester - 01550102Health Alliance-LeominsterWorcester - 01453226Heywood HospitalWorcester - 01440164Holy Family HospitalEssex - 018448319Holyoke HospitalHampden - 01040364Lahey Hospital BurlingtonMiddlesex - 0180515151	Falmouth Hospital	Barnstable - 02540	16	5
Health Alliance-LeominsterWorcester - 01453226Heywood HospitalWorcester - 01440164Holy Family HospitalEssex - 018448319Holyoke HospitalHampden - 01040364Lahey Hospital BurlingtonMiddlesex - 0180515151	Good Samaritan Medical Center	Plymouth - 02301	107	7
Heywood Hospital Worcester - 01440 16 4 Holy Family Hospital Essex - 01844 83 19 Holy Ke Hospital Hampden - 01040 36 4 Lahey Hospital Burlington Middlesex - 01805 151 51	Harrington Hospital	Worcester - 01550	10	2
Holy Family Hospital Essex - 01844 83 19 Holyoke Hospital Hampden - 01040 36 4 Lahey Hospital Burlington Middlesex - 01805 151 51	Health Alliance-Leominster	Worcester - 01453	22	6
Holyoke Hospital Hampden - 01040 36 4 Lahey Hospital Burlington Middlesex - 01805 151 51	Heywood Hospital	Worcester - 01440	16	4
Holyoke Hospital Hampden - 01040 36 4 Lahey Hospital Burlington Middlesex - 01805 151 51	Holy Family Hospital	Essex - 01844	83	19
	Holyoke Hospital	Hampden - 01040	36	4
	Lahey Hospital Burlington	Middlesex - 01805	151	51
	Lahey Hospital Peabody	Essex - 01960	0	0



Massachusetts Department of Public Health COVID-19 Dashboard – Monday, April 20, 2020 COVID Patient Census by Hospital (2/2)

		Hospitalized Total COVID	
	Hospital county	patients - suspected and	Hospitalized COVID Patients in
Hospital Name	and zip code	confirmed (including ICU)	ICU - suspected and confirmed
Lawrence General Hospital	Essex - 01841	60	19
Lowell General Hospital	Middlesex - 01854	90	30
Marlborough Hospital	Middlesex - 01752	14	7
Marthas Vineyard Hospital	Dukes - 02557	0	0
Massachusetts General Hospital	Suffolk - 02114	447	177
Melrose Wakefield Hospital	Middlesex - 02176	37	8
Mercy Medical Center	Hampden - 01104	38	6
Merrimack Valley Hospital	Essex - 01830	0	0
MetroWest Medical Center Framingham	Middlesex - 01702	35	7
MetroWest Medical Center Natick	Middlesex - 01760	17	4
Milford Regional Medical Center	Worcester - 01757	32	8
Morton Hospital	Bristol - 02780	81	9
Mount Auburn Hospital	Middlesex - 02138	67	14
Nantucket Cottage Hospital	Nantucket - 02554	0	0
Nashoba Valley Medical Center	Middlesex - 01432	0	0
New England Baptist Hospital	Suffolk - 02120	1	0
Newton-Wellesley Hospital	Middlesex - 02462	128	19
North Shore Medical Center Salem	Essex - 01970	145	25
Norwood Hospital	Norfolk - 02062	53	8
Saint Vincent Hospital	Worcester - 01608	64	16
Saints Memorial Medical Center	Middlesex - 01852	2	0
South Shore Hospital	Norfolk - 02190	123	21
Southcoast Charlton Memorial Hospital	Bristol - 02720	23	7
St Annes Hospital	Bristol - 02721	1	0
St Elizabeths Medical Center	Suffolk - 02135	51	24
St Lukes Hospital	Bristol - 02740	40	10
Sturdy Memorial Hospital	Bristol - 02703	54	5
Tobey Hospital	Plymouth - 02571	8	1
Tufts Medical Center	Suffolk - 02111	93	57
UMass Memorial-Memorial Campus	Worcester - 01605	55	12
UMass Memorial-University Campus	Worcester - 01655	84	41
Winchester Hospital	Middlesex - 01890	44	6
Wing Memorial Hospital	Hampden - 01069	8	5
	•		



Massachusetts Department of Public Health COVID-19 Dashboard – Monday, April 20, 2020 Nursing Homes, Rest Homes, and Skilled Nursing Facilities With 2+ Known COVID Cases (1/4)

		Total	Number of			Total	Number of
		Licensed	confirmed	· - · · · · · ·			confirmed
Facility	EOHHS Region	Beds	cases ¹	Facility	EOHHS Region	Beds	cases ¹
16 Acres Healthcare Center	Western Massachusetts	120	>30	Bourne Manor	Metro West	142	<10
Abbott House	Northeastern Massachusetts	55	10-30	Braintree Manor Healthcare	Southeastern Massachusetts	177	10-30
Aberjona Nursing Center	Northeastern Massachusetts	123	10-30	Brandon Woods Dartmouth	Metro West	118	<10
Academy Manor	Northeastern Massachusetts	174	<10	Briarwood Rehabilitation & Healthcare Center	Metro Boston	120	>30
Advinia Care	Metro Boston	123	>30	Brighton House	Northeastern Massachusetts	78	10-30
Adviniacare At Wilmington	Metro West	142	>30	Brush Hill Care Center	Metro West	160	<10
Advocate Healthcare	Northeastern Massachusetts	190	10-30	Buckley Healthcare Center	Western Massachusetts	120	10-30
Agawam Health Care	Western Massachusetts	176	<10	Cambridge Rehab	Metro West	83	>30
Alden Court Nursing Care & Rehab	Southeastern Massachusetts	142	<10	Care One At Weymouth	Western Massachusetts	154	>30
Alliance Health At Baldwinville	Central Massachusetts	94	>30	Care One Northampton	Metro West	125	10-30
Alliance Health At Braintree	Metro West	101	>30	Care One Peabody	Northeastern Massachusetts	150	>30
Alliance Health At Rosewood	Northeastern Massachusetts	135	10-30	Careone At Concord	Southeastern Massachusetts	135	<10
Armenian Nursing & Rehab Center	Metro Boston	83	10-30	Careone At Essex Park	Western Massachusetts	202	>30
Attleboro Health Care	Southeastern Massachusetts	120	10-30	Careone At Holyoke	Northeastern Massachusetts	164	<10
Bay Path	Southeastern Massachusetts	120	<10	Careone At Lexington	Metro West	211	>30
Baypointe Rehab Center	Southeastern Massachusetts	169	10-30	Care-One At Lowell	Northeastern Massachusetts	160	>30
Bear Hill Rehabilitation And Nursing Center	Northeastern Massachusetts	169	>30	Careone At Newton	Metro West	202	>30
Bear Mountain - Sudbury	Northeastern Massachusetts	142	<10	Careone At Randolph	Central Massachusetts	168	>30
Bear Mountain At Andover	Central Massachusetts	135	<10	Careone At Redstone	Metro West	254	10-30
Bear Mountain Healthcare	Central Massachusetts	123	<10	Careone At Wilmington	Metro West	132	>30
Bear Mountain Healthcare	Metro West	168	<10	Careone Brookline	Metro West	120	>30
Bear Mountain Worcester	Central Massachusetts	173	<10	Care-One Millbury	Metro West	154	>30
Beaumont Natick/Whitney Place	Central Massachusetts	106	10-30	Carleton-Willard Village	Metro West	179	<10
Beaumont Rehab	Northeastern Massachusetts	53	<10	Carlyle House	Metro West	55	<10
Beaumont Rehabilitation And Skilled Nursing Center	Central Massachusetts	53	>30	Cedar View Rehabilitation And Healthcare Center	Northeastern Massachusetts	106	>30
Beaumont Skilled Nursing - Northborough	Metro West	96	<10	Champion Rehabilitation And Health Center	Southeastern Massachusetts	Unk	10-30
Belmont Manor Nursing Home	Western Massachusetts	156	>30	Charlene Manor	Western Massachusetts	123	10-30
Blaire Nursing Home	Southeastern Massachusetts	75	<10	Charlwell House	Metro West	Unk	>30
Blue Hills Health And Rehab Stoughton	Northeastern Massachusetts	92	>30	Chestnut Woods Rehab	Northeastern Massachusetts	88	10-30
Bostonian Nursing And Rehab	Southeastern Massachusetts	121	<10	Chetwynde Healthcare	Metro West	75	10-30

1. Staff and residents

Note: This list includes Nursing Homes, Rest Homes, and Skilled Nursing Facilities with at least 2 reported COVID-19 cases to date (staff and residents).

Assisted living residences are not currently included. The number of cases for a facility relies on the amount of testing conducted; facilities not included on this list may have COVID-19 cases that have not yet been identified. Some facilities have tested some or all residents only; some have also tested staff. A low number of cases may reflect that not all residents and staff have not been tested, not necessarily low prevalence Source: MAVEN



Massachusetts Department of Public Health COVID-19 Dashboard – Monday, April 20, 2020 **Nursing Homes, Rest Homes, and Skilled Nursing** Facilities With 2+ Known COVID Cases (2/4)

Facility	EOHHS Region	Total Licensed Beds	Number of confirmed cases ¹
Coleman House	Central Massachusetts	22	<10
Colony Center For Health & Rehabilitation	Southeastern Massachusetts	92	10-30
Copley At Stoughton	Southeastern Massachusetts	123	<10
Courtyard Nursing Care Center	Northeastern Massachusetts	224	>30
Day Brook Village	Northeastern Massachusetts	92	<10
Dexter House Healthcare	Central Massachusetts	130	<10
D'Youville Senior Care	Western Massachusetts	208	10-30
East Longmeadow Skilled Nursing Center	Western Massachusetts	119	>30
Eastpointe Rehabilitation	Metro West	195	>30
Edgar P. Benjamin Healthcare Center	Metro Boston	205	10-30
Eliot Center For Health And Rehab	Metro West	114	10-30
Elizabeth Seton Residence	Metro West	84	10-30
Fairhaven Healthcare Center Of Lowell	Northeastern Massachusetts	169	>30
Fairview Commons	Western Massachusetts	146	<10
Fitchburg Healthcare	Central Massachusetts	160	<10
Garden Place Health Care	Southeastern Massachusetts	133	10-30
Genesis Milford Center	Central Massachusetts	135	10-30
Genesis, Wakefield Center	Northeastern Massachusetts	149	>30
Glen Ridge Nursing Care Center	Northeastern Massachusetts	164	>30
Gloucester Healthcare	Northeastern Massachusetts	101	10-30
Greenwood Nursing And Rehab Center	Northeastern Massachusetts	36	10-30
Hancock Park Rehabilitation & Nursing Center	Northeastern Massachusetts	142	10-30
Harbor House	Metro West	142	<10
Hathorne Hill	Metro Boston	120	10-30
Hebrew Senior Life In Roslindale	Metro West	Unk	>30
Hellenic Home Nursing And Rehab	Western Massachusetts	154	>30
Heritage Hall East	Western Massachusetts	123	10-30
Heritage Hall North	Western Massachusetts	124	<10
Heritage Hall West Building	Western Massachusetts	164	>30
Highview Of Northampton	Central Massachusetts	120	<10

Facility	EOHHS Region	Total Licensed Beds	Number of confirmed cases ¹
Holy Trinity Nursing And Rehabilitation Center	Western Massachusetts	113	>30
Holyoke Soldiers' Home	Northeastern Massachusetts	247	>30
Hunt Nursing And Rehab	Metro West	120	>30
Jeanne Jugan Residence- Little Sisters Of The Poor	Central Massachusetts	84	<10
Jeffrey And Susan Brudnick Center For Living	Western Massachusetts	180	>30
Jesmond Nursing Home	Southeastern Massachusetts	57	10-30
Jewish Healthcare Center - Worcester	Metro West	141	>30
JGS Jewish Nursing Home - Longmeadow	Northeastern Massachusetts	200	>30
JML Falmouth	Northeastern Massachusetts	132	<10
Katzman Family Center	Metro West	120	>30
Lafayette Rehab	Metro Boston	65	<10
Ledgewood Skilled Nursing And Rehabilitation Center	Metro West	123	<10
Leonard Florence Center For Living	Northeastern Massachusetts	100	10-30
Life Care Center In Stoneham	Central Massachusetts	18	10-30
Life Care Center Of Attleboro	Northeastern Massachusetts	123	10-30
Life Care Center Of Merrimack Valley	Northeastern Massachusetts	124	>30
Life Care Center Of Raynham	Western Massachusetts	154	>30
Life Care Center Of The North Shore	Central Massachusetts	123	>30
Life Care Center Of Wilbraham	Southeastern Massachusetts	123	<10
Life Care Center Plymouth	Southeastern Massachusetts	150	<10
Life Care Center Of Littleton	Southeastern Massachusetts	18	>30
Life Care Center W Bridgewater	Northeastern Massachusetts	150	<10
Lighthouse Nursing Care Center	Metro West	123	>30
Loomis Lakeside At Reeds Landing	Western Massachusetts	15	<10
Lydia Taft House	Central Massachusetts	53	<10
Madonna Manor	Southeastern Massachusetts	129	10-30
Marian Manor	Metro Boston	355	10-30
Marina Bay Nursing Home	Metro West	167	10-30
Marist Hill Nursing & Rehabilitation Center	Metro West	123	>30
Marlborough Hills	Metro West	196	<10

1. Staff and residents

Note: This list includes Nursing Homes, Rest Homes, and Skilled Nursing Facilities with at least 2 reported COVID-19 cases to date (staff and residents).

Assisted living residences are not currently included. The number of cases for a facility relies on the amount of testing conducted; facilities not included on this list may have COVID-19 cases that have not yet been identified. Some facilities have tested some or all residents only: some have also tested staff. A low number of cases may reflect that not all residents and staff have not been tested, not necessarily low prevalence Source: MAVEN



Massachusetts Department of Public Health COVID-19 Dashboard – Monday, April 20, 2020 Nursing Homes, Rest Homes, and Skilled Nursing Facilities With 2+ Known COVID Cases (3/4)

Total

Number of

Facility EOHHS Region		Licensed Beds	confirmed
Mary Ann Morse Healthcare Center	Metro West	124	>30
Mary Immaculate Health/Care Services	Northeastern Massachusetts	Unk	>30
Masconomet Healthcare Center	Northeastern Massachusetts	123	<10
Mattapan Health And Rehab	Metro Boston	85	10-30
Mayflower Place Nursing And Rehab West Yarmouth	Southeastern Massachusetts	72	<10
Meadow Green Rehabilitation And Nursing Cente	Metro West	123	10-30
Medford Rehabilitation & Nursing Center	Northeastern Massachusetts	142	10-30
Melrose Health Care	Northeastern Massachusetts	106	10-30
Mont Marie Rehabilitation & Healthcare Center	Western Massachusetts	84	<10
Mt St. Vincent Nursing Home	Western Massachusetts	60	10-30
Mt. Carmel Care Center	Western Massachusetts	69	<10
Neville Center	Metro West	112	>30
Nevins Nursing & Rehab Center	Metro West	153	10-30
Newbridge On The Charles	Southeastern Massachusetts	94	10-30
Rivercrest Wellness	Metro West	42	<10
Newfield House Convalescent Home	Southeastern Massachusetts	100	<10
Nextstep Wedgemere Healthcare	Northeastern Massachusetts	94	<10
Northwood Rehabilitation And Healthcare Center	Northeastern Massachusetts	123	>30
Norwood Healthcare	Metro West	170	10-30
Notre Dame Long Term Care Center	Central Massachusetts	123	<10
Oak Knoll Nursing Home	Metro West	123	<10
Orchard Cove	Metro West	45	10-30
Oxford Rehab	Northeastern Massachusetts	120	10-30
Palm Center Nursing Home	Metro West	124	>30
Park Avenue Health Center	Metro Boston	89	10-30
Park Place Nursing & Rehabilitation Center	Metro Boston	53	10-30
Parkway Health & Rehabilitation Center	Central Massachusetts	141	>30
Parsons Hill Rehab And Health Care Center	Northeastern Massachusetts	162	<10
Penacook Place	Northeastern Massachusetts	160	10-30
Pilgrim Rehabilitation And Skilled Nursing Facility	Northeastern Massachusetts	152	10-30

Facility EOHHS Region		Total Licensed Beds	Number of confirmed cases ¹
Pine Knoll Nursing	Metro West	81	>30
Pleasant Bay Nursing	Southeastern Massachusetts	59	>30
Pleasant Street Rest Home	Southeastern Massachusetts	60	10-30
Poet's Seat	Western Massachusetts	63	10-30
Pope Nursing Home	Metro West	49	10-30
Prescott House	Northeastern Massachusetts	126	10-30
Presentation Rehabilitation & Skilled Care Center	Metro Boston	122	>30
Queen Anne Nursing Home	Metro West	106	10-30
Quincy Health & Rehabilitation Center	Metro West	126	>30
Rehabilitation And Nursing Center At Everett	Southeastern Massachusetts	183	10-30
Royal Cape Cod Nursing Center	Southeastern Massachusetts	99	>30
Royal Norwell Nursing And Rehabilitation	Metro West	86	10-30
Royal Rehab And Nursing - Braintree	Western Massachusetts	204	>30
Sachem Center For Health & Rehabilitation	Metro West	111	>30
Sancta Maria Nursing Facility	Southeastern Massachusetts	141	>30
Serenity Hill Nursing Home	Metro West	44	<10
Sherrill House	Metro Boston	196	>30
Shrewsbury Nursing & Rehab Center	Central Massachusetts	99	<10
Soldiers' Home Chelsea	Metro West	88	>30
South Dennis Healthcare Center	Southeastern Massachusetts	128	10-30
South Shore Rehabilitation	Southeastern Massachusetts	96	10-30
Southeast Rehab	Southeastern Massachusetts	171	>30
Southwood At Norwell Nursing	Metro West	142	10-30
Spaulding Nursing & Therapy Center - Brighton	Metro Boston	123	<10
St Mary Health Care Center	Central Massachusetts	172	>30
St. Joseph Rehabilitation And Nursing	Metro Boston	123	>30
St. Joseph'S Manor	Southeastern Massachusetts	118	>30
St. Patrick'S Manor	Metro West	333	10-30
Stone Rehabilitation & Senior Living	Metro West	82	>30
Stonehedge Rehab	Metro Boston	79	>30

1. Staff and residents

Note: This list includes Nursing Homes, Rest Homes, and Skilled Nursing Facilities with at least 2 reported COVID-19 cases to date (staff and residents).

Assisted living residences are not currently included. The number of cases for a facility relies on the amount of testing conducted; facilities not included on this list may have COVID-19 cases that have not yet been identified. Some facilities have tested some or all residents only; some have also tested staff. A low number of cases may reflect that not all residents and staff have not been tested, not necessarily low prevalence Source: MAVEN



Massachusetts Department of Public Health COVID-19 Dashboard – Monday, April 20, 2020 Nursing Homes, Rest Homes, and Skilled Nursing Facilities With 2+ Known COVID Cases (4/4)

Number of

Total

		Total	Number of
		Licensed	confirmed
Facility	EOHHS Region	Beds	cases ¹
Sunny Acres Nursing And Rehab	Northeastern Massachusetts	93	<10
The Boston Home	Metro Boston	96	<10
The Brentwood Rehabilitation And Healthcare Center	Northeastern Massachusetts	159	10-30
The Chapin Center	Western Massachusetts	160	>30
The Commons At Lincoln, Skilled Nursing Facility	Metro West	32	<10
The Commons In Lincoln	Metro West	81	<10
The Ellis Nursing And Rehabilitation Center	Metro West	191	>30
The German Center	Metro Boston	133	>30
The Guardian Center	Southeastern Massachusetts	123	>30
The Highlands	Central Massachusetts	168	<10
The Maples	Metro West	144	<10
The Meadows - Part Of Edgewood	Northeastern Massachusetts	60	<10
The Newton Wellesley Center For Alzheimers Care	Metro West	110	10-30
Town & Country Health Care Center	Northeastern Massachusetts	80	<10
Tremont Rehabilitation	Southeastern Massachusetts	104	<10
Twin Oaks Rehab	Northeastern Massachusetts	101	10-30
Vero @ Wilbraham Nursing And Rehab	Western Massachusetts	135	>30
Vero At Hampden	Metro Boston	100	<10
Vero Health And Rehab	Western Massachusetts	Unk	10-30
Wachusett Manor	Metro West	96	10-30
Walpole Healthcare Nursing Home	Metro West	90	10-30
Watertown Health Center	Metro West	163	10-30
Waterview Lodge	Central Massachusetts	103	10-30
Webster Manor Rehabilitation & Health Care Center	Southeastern Massachusetts	135	<10
Webster Park Rehabilitation & Healthcare Center	Southeastern Massachusetts	110	<10
West Acres	Central Massachusetts	130	>30
West Newton Healthcare	Metro West	123	10-30
Westford House	Northeastern Massachusetts	123	>30
Williamstown Commons	Western Massachusetts	180	>30
Willow Manor	Northeastern Massachusetts	90	<10

Facility EOHHS Region	Licensed Beds	Number of confirmed cases ¹
Wingate At Chestnut Hill Metro West	135	10-30
Wingate At Haverhill Northeastern Massachuset	ts 146	10-30
Wingate At Needham Metro West	142	10-30
Wingate At Sharon Metro West	66	<10
Wingate At Weston Metro West	160	10-30
Woburn Rehabilitation And Nursing Center Metro West	140	<10
Wood Mill Center Northeastern Massachuset	ts 94	>30
Worcester Rehabilitation Central Massachusetts	160	>30

1. Staff and residents

Note: This list includes Nursing Homes, Rest Homes, and Skilled Nursing Facilities with at least 2 reported COVID-19 cases to date (staff and residents).

Assisted living residences are not currently included. The number of cases for a facility relies on the amount of testing conducted; facilities not included on this list may have COVID-19 cases that have not yet been identified. Some facilities have tested some or all residents only; some have also tested staff. A low number of cases may reflect that not all residents and staff have not been tested, not necessarily low prevalence Source: MAVEN



Massachusetts Department of Public Health COVID-19 Dashboard – Monday, April 20, 2020 Daily Nursing Home, Rest Home, and Assisted Living Residence Testing Program

Mobile Testing Program Key Metrics

		Day before yesterday	Yesterday	Today (planned)
	Daily facilities visited	6	6	6
	Total facilities visited to date	305	311	317
MA National Guard on-site testing	Total unique facilities visited	189	195	200
	Daily tests completed	626	593	661
	Total tests completed to date	8,205	8,831	9,492
Test kit	Daily tests ordered	2,290	546	240
shipments to facilities	Total tests orders to date	14,056	14,602	14,842



Massachusetts Department of Public Health COVID-19 Dashboard – Monday, April 20, 2020 **PPE Distribution by Recipient Type and Geography**

	Cumulative PPE distribution as of April 17, 2020 at 9:00am	N95s/KN95s	N95s/KN955 KRAFT	Masks	Gowns	Gloves	Ventilators
	Nursing home/Senior living	84,835	129,250	437,500	50,395	331,100	-
	Hospital	87,590	90,200	146,200	21,666	154,000	437
	Community health center	8,200	34,220	57,050	8,163	50,400	-
PPE Distribution	Local Municipalities (e.g. Fire, Police, Public EMS)	31,063	49,246	203,931	89,364	788,010	-
Summary –	Public safety (30-day supply)	-	169,505	-	-	-	-
By Entity Type	EMS (Private)	4,480	22,000	16,300	1,668	30,000	-
	Local BOH	1,285	7,000	12,000	786	23,000	-
	State agency	13,396	11,740	80,648	21,985	921,600	-
	Other (e.g. home and pediatric care)	32,740	37,920	340,680	20,290	468,450	-
	Total distributions	263,589	551,081	1,294,309	214,317	2,766,560	437
	Southeastern Massachusetts	62,510	135,726	253,275	52,066	433,400	64
	Metro West	44,140	120,815	267,032	34,980	221,480	99
	Western Massachusetts	45,163	98,380	231,082	36,039	252,130	60
PPE Distribution	Central Massachusetts	31,640	64,585	194,214	27,805	323,670	32
Summary – By Region	Metro Boston	29,260	52,235	99,700	19,076	375,500	105
<i>,</i> , , , , , , , , , , , , , , , , , ,	Northeastern Massachusetts	36,770	65,720	158,708	20,304	161,600	77
	State agency	14,106	13,620	90,298	24,047	998,780	-
	Total distributions	263,589	551,081	1,294,309	214,317	2,766,560	437



Massachusetts Department of Public Health COVID-19 Dashboard – Monday, April 20, 2020 PPE Distribution by Recipient Type and Geography

ENT OF PUBLIC IN			N95s/KN95s								N95s/KN95s				
Region	Entity	N95s/KN95s	- KRAFT	Masks	Gowns	Gloves	Ventilators	Region	Entity	N95s/KN95s	- KRAFT	Masks	Gowns	Gloves	Ventilators
Massachusetts	Nursing home/Senior living	84835	129250	437500	50395	331100	0	Central Massachusetts	Nursing home/Senior living	12260	12040	66900	5129	57000	0
	Hospital	87590	90200	146200	21666	154000	437		Hospital	5920	10000	7600	1266	0	32
	Community health center	8200	34220	57050	8163	50400	0		Community health center	1540	6400	12100	1158	12000	0
	Local municilapities1	31063	49246	203931	89364	788010	0		Local municilapities ¹	4630	9560	29914	17891	124570	0
	Public safety (30 day supply)	0	169505	0	0	0	0		Public safety (30 day supply)	0	14450	0	0	0	0
	EMS (Private)	4480	22000	16300	1668	30000	0		EMS (Private)	800	3000	1300	180	5000	0
	Local BOH	1285	7000	12000	786	23000	0		Local BOH	100	1000	1000	90	4000	0
	State agency	13396	11740	80648	21985	921600	0		State agency	0	0	2000	0	0	0
	Other (e.g. home and pediatric care)	32740	37920	340680	20290	468450	0		Other (e.g. home and pediatric care)	6390	8135	73400	2091	121100	0
	Total	263589	551081	129430	214317	2766560	437		Total	31640	64585	194214	27805	323670	32
Southeastern Massachusetts	Nursing home/Senior living	20060	37640	9170 9	17612	115400	0	Metro Boston	Nursing home/Senior living	6030	5200	32450	2766	15700	0
	Hospital	24520	23600	36400	5924	41000	64		Hospital	9190	20600	18300	2080	15000	105
	Community health center	860	6200	7200	285	2400	0		Community health center	2160	7000	10700	3030	17000	0
	Local municilapities ¹	10340	14286	40255	21992	157300	0		Local municilapities ¹	5240	4980	17200	9310	247100	0
	Public safety (30 day supply)	0	37800	0	0	0	0		Public safety (30 day supply)	0	6455	0	0	0	0
	EMS (Private)	1080	1600	2600	186	6000	0		EMS (Private)	0	5000	0	0	0	0
	Local BOH	200	0	1500	96	4000	0		Local BOH	720	3000	1000	300	6000	0
	State agency	240	0	1000	60	1000	0		State agency	1200	0	1000	108	16800	0
	Other (e.g. home and pediatric care)	5210	14600	72620	5911	106300	0		Other (e.g. home and pediatric care)	4720	0	19050	1482	57900	0
	Total	62510	135726	253275	52066	433400	64		Total	29260	52235	99700	19076	375500	105
Metro West	Nursing home/Senior living	18010	32200	98500	9680	48000	0	Northeastern Massachusetts	Nursing home/Senior living	13645	14600	70400	6766	42200	0
	Hospital	14600	18000	23400	4374	2000	99		Hospital	15970	8600	22800	1842	7000	77
	Community health center	1440	10020	12350	2154	3000	0		Community health center	720	600	3300	396	5000	0
	Local municilapities ¹	1450	9625	38422	13103	88580	0		Local municilapities ¹	2855	3275	21208	8011	69300	0
	Public safety (30 day supply)	0	42785	0	0	0	0		Public safety (30 day supply)	0	32820	0	0	0	0
	EMS (Private)	360	4600	2600	240	0	0		EMS (Private)	520	1000	2900	120	5000	0
	Local BOH	240	0	5500	0	2000	0		Local BOH	0	1000	1000	0	2000	0
	State agency	240	300	800	890	500	0		State agency	0	0	0	0	0	0
	Other (e.g. home and pediatric care)	7800	3285	85460	4539	77400	0		Other (e.g. home and pediatric care)	3060	3825	37100	3169	31100	0
	Total	44140	120815	267032	34980	221480	99		Total	36770	65720	158708	20304	161600	77
Western Massachusetts	Nursing home/Senior living	14830	27570	77550	8442	52800	0		Nursing home/Senior living	0	0	0	0	0	0
	Hospital	16760	9400	28700	3570	0	60		Hospital	630	0	9000	2610	89000	0
	Community health center	1240	4000	9400	990	8000	0	State agency	Community health center	240	0	2000	150	3000	0
	Local municilapities ¹	6548	7520	56832	19057	100680	0		Local municilapities ¹	0	0	100	0	480	0
	Public safety (30 day supply)	0	33015	0	0	0	0		Public safety (30 day supply)	0	2180	0	0	0	0
	EMS (Private)	1720	6800	6900	942	14000	0		EMS (Private)	0	0	0	0	0	0
	Local BOH	25	2000	2000	300	5000	0		Local BOH	0	0	0	0	0	0
	State agency	0	0	0	0	0	0		State agency	11716	11440	75848	20927	903300	0
	Other (e.g. home and pediatric care)	4040	8075	49700	2738	71650	0		Other (e.g. home and pediatric care)	1520	0	3350	360	3000	0
	Total	45163	98380	231082	36039	252130	60		Total	14106	13620	90298	24047	998780	0

Note: Total distributions include those from DPH and MEMA. Those state agencies which are not linked to specific geographies are tagged as state agencies